

2019 ANNUAL REPORT

GRADUATION AND EMPLOYMENT CHARTS

DATA PRESENTED FOR THE CONSIDERATION OF:

THE ACCREDITING COMMISSION OF CAREER SCHOOLS AND COLLEGES (ACCSC)

BY:

WEST COAST ULTRASOUND INSTITUTE

Main Campus

3580 WILSHIRE BLVD., 4TH FLOOR LOS ANGELES, CALIFORNIA 90010

ONTARIO BRANCH CAMPUS

3700 EAST INLAND EMPIRE BOULEVARD, SUITE 235 ONTARIO, CALIFORNIA 91764

PHOENIX BRANCH CAMPUS

4250 EAST CAMELBACK ROAD, BLDG K-190 PHOENIX, AZ 85018

OCTOBER 2019



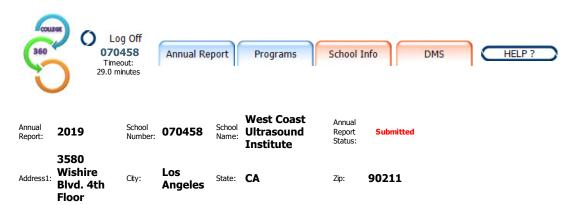
2019 ACCSC Annual Report - Graduation & Employment Summary

School of Medical Imaging And Nursing			Los Angel	es		Ontario)		Phoenix	(
And Nursing		Cohort	Graduation	Employment	Cohort	Graduation	Employment	Cohort	Graduation	Employment
	Credential	Size	Rate	Rate	Size	Rate	Rate	Size	Rate	Rate
Magnetic Resonance									Program not	Program not
"	Diploma	5	60%	100%	1	100%	100%	n/a	availble at this	availble at this
Imaging (Short) 1 Pediatric Cardiac	Dipioma	5	60%	100%	1	100%	100%	n/a	campus	campus
Ultrasound and										
Congenital Heart	Dinloma	12	92%	100%	5	60%	100%	0	0%	0%
Disease 1	Diploma	12	92%	100%	5	00%	100%	0	U%	0%
Magnetic Resonance	Dinloma		00/	00/	_	0%	0%		00/	0%
Imaging (Long) 2	Diploma	0	0%	0%	0	U%	0%	0	0%	
									Program not availble at this	Program not availble at this
Vocational Nursing 2	Diploma	21	57%	75%	71	55%	82%	n/a	campus	campus
Magnetic Resonance										
Imaging 3	AAS	25	68%	82%	20	55%	82%	12	83%	80%
Cardiovascular										
Sonography 3	AAS	51	61%	87%	36	56%	80%	5	40%	100%
Diagnostic Medical										
Sonography 3	AAS	65	48%	75%	94	49%	76%	25	60%	71%
Diagnostic Vascular										
Sonography 3	AAS	n/a	n/a	n/a	n/a	n/a	n/a	n/a	n/a	n/a
RN to BSN Degree										
Completion 4	BS	n/a	n/a	n/a	n/a	n/a	n/a	n/a	n/a	n/a
Diagnostic Medical										
Sonography 5	BS	n/a	n/a	n/a	n/a	n/a	n/a	n/a	n/a	n/a
Diagnostic										
Cardiovascular										
Sonography 5	BS	n/a	n/a	n/a	n/a	n/a	n/a	n/a	n/a	n/a

- 1 The graduation rate and employment rate are based off of the cohort of students starting between 3/2017 and 2/2018.
- 1 The graduation rate and employment rate are based off of the cohort of students starting between 3/2017 and 2/2018.
- ² The graduation rate and employment rate are based off of the cohort of students starting between 6/2016 and 5/2017.
- 3 The graduation rate and employment rate are based off of the cohort of students starting between 9/2015 and 8/2016. If "n/a", program is new and Graduation/Employment rates are unknown at this time.
- 4 This program is new (no cohort of students starting between 1/2016-12/2016). Graduation and employment rates are unknown at this time.
- 5 This program is new (no cohort of students starting between 10/2013-9/2014). Graduation and employment rates are unknown at this time.




Los Angeles Campus

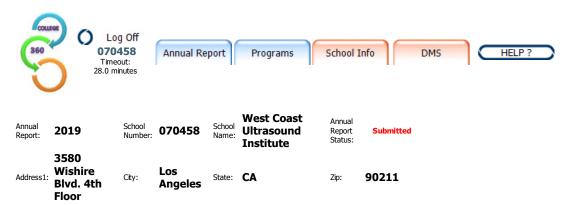


			GRADI	JATION	AND F	MPI O	MENT	CHART						
		Yo						late tota	ıls					
Cancel				0.112 0.						☑ Complete		Sa	ve	
Approved Program Title:	Cardiovas	cular Sono	graphy									1		
Program Code:	164		g. up,											
Credential:	AAS													
Report Date:	7/2019		Program I	Length in M	1onths:		21							
Beginning Date:	9/2015		End Date	:			8/2016							
Is this chart for a satellite location? ○ Yes	1													
Is this chart for a program offered 100% via Distance B	Education?	○ Yes	No		ORTIN	IG PER	IOD							
Class Start Date (eg 01/15):	09/15	01/16	04/16				1						Total	%
Number Started:	20	8	14	9									51	
Transfers to Another Program:	0	0	0	0									0	0%
Transfers from Another Program:	0	0	0	0									0	0%
Total Starts (+/- Transfers):	20	8	14	_	0	0	0	0	0	0	0	0	51	
Unavailable for Graduation:	0	0	0	0									0	0%
Students Available For Graduation:	20	8	14	9	0	0	0	0	0	0	0	0	51	100%
Withdrawn/Terminated Students:	7	2	8	3									20	39%
Graduates within 150% Program Length:	13	6	6	6	0	0	0	0	0	0	0	0	31	61%
GRADUATION RATE	65%	75%	43%	67%	0%	0%	0%	0%	0%	0%	0%	0%		61%
Graduates - Further Education:	0	0	0	0									0	0%
Graduates - Unavailable for Employment:	0	0	0	0									0	0%
Graduates - Available for Employment:	13	6	6	6	0	0	o	0	0	0	0	0	31	100%
Graduates - Employed in Field:	12	4	5	6		Ì	İ	ĺ	İ	Ì			27	87%
EMPLOYMENT RATE		67%	83%		0%	0%	0%	0%	0%	0%	0%	0%		87%
Graduates - Unrelated Occupation:	0	0	0	0		10 %			10 //		0 / 0	10.00	0	0%
Graduates - Unemployed:	1	2	1	0									4	13%
Graduates - Unknown:	0	0	0	0		1						1	0	0%
Non-Graduated Students Who Obtained Training Related Employment		0	0	0									0	0%
Employment Rate with Non-Graduated Employed Students	92%	67%	83%	100%	0%	0%	0%	0%	0%	0%	0%	0%		87%
	ΙΙC	ENSLIRE	/ CFP1	IFICAT	ION FY	(AMTN/	TION F	ASS RA	TES CH	\RT				
Licensure / Certification Name:			, ,											
1. Class Start Date:	09/15	01/16	04/16	07/16										
2. Number of Graduates:	13	6	6	6									31	
3. # of Graduates Taking Exam:	0	0	0	0									0	
4. # of Graduates Passing Exam:	0	0	0	0									0	
5. Percentage of Grads Passing Exam:	0	0	0	0	0	0	0	0	0	0	0	0	0	Avg.
		0	0	0	1	11			1	11				

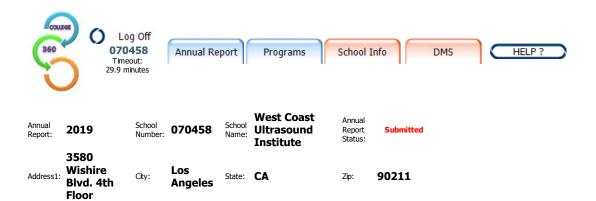
1 of 1 10/8/2019, 2:16 PM



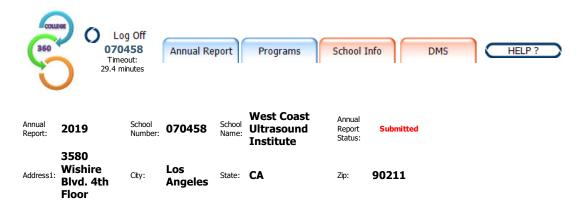
			GRADI	JATION	AND E	MDI OV	MENT 4	`НДОТ						
		Yo						ate tota	ıls					
Cancel				0.112 0.						2 Complete		Sa	ve	
Approved Program Title:	Diagnostic	: Medical S	onography	,								1		
Program Code:	164	. realcar c												
Credential:	AAS													
Report Date:	7/2019		Program I	Length in M	1onths:		21							
Beginning Date:	9/2015		End Date:	:			8/2016							
Is this chart for a satellite location? ○ Yes ● No ❷	1													
Is this chart for a program offered 100% via Distance B	Education?	○Yes	No		ORTIN	IG PERI	OD							
Class Start Date (eg 01/15):	09/15	01/16	04/16				1	1					Total	%
Number Started:	33	11	8	13		1				1			65	1
Transfers to Another Program:	0	0	0	0									0	0%
Transfers from Another Program:	0	0	0	0									0	0%
Total Starts (+/-Transfers):	33	11	8	13	0	0	0	0	0	0	0	0	65	1
Unavailable for Graduation:	0	0	0	0									0	0%
Students Available For Graduation:	33	11	8	13	0	0	0	0	0	0	0	0	65	100%
Withdrawn/Terminated Students:	18	4	6	6									34	52%
Graduates within 150% Program Length:	15	7	2	7	0	0	0	0	0	0	0	0	31	48%
GRADUATION RATE	45%	64%	25%	54%	0%	0%	0%	0%	0%	0%	0%	0%		48%
Graduates - Further Education:	2	0	0	1									3	10%
Graduates - Unavailable for Employment:	0	0	0	0									0	0%
Graduates - Available for Employment:	13	7	2	6	0	0	o	0	0	0	0	0	28	90%
Graduates - Employed in Field:	13	4	1	3									21	75%
EMPLOYMENT RATE	100%	57%	50%	50%	0%	0%	0%	0%	0%	0%	0%	0%	i	75%
Graduates - Unrelated Occupation:	0	3	1	3			Ť			İ			7	25%
Graduates - Unemployed:	0	0	0	0									0	0%
Graduates - Unknown:	0	0	0	0									o	0%
Non-Graduated Students Who Obtained Training Related Employment		0	0	0									0	0%
Employment Rate with Non-Graduated Employed Students	100%	57%	50%	50%	0%	0%	0%	0%	0%	0%	0%	0%		75%
	LIC	ENSURE	/ CERT	IFICAT	ION EX	(AMINA	TION P	ASS RA	TES CHA	\RT				
Licensure / Certification Name:														
1. Class Start Date:	09/15	01/16	04/16	07/16										
2. Number of Graduates:	15	7	2	7									31	
3. # of Graduates Taking Exam:	0	0	0	0									0	
4. # of Graduates Passing Exam:	0	0	0	0									o	
5. Percentage of Grads Passing Exam:	0	0	0	0	o	0	0	0	0	0	0	0	o	Avg.
Licensure / Certification Examination Agency Rate:	0	0	0	0									o	o




			CDAD	JATION	AND	MDI O	MENT 4	THADT						
		Yo						ate tota	ıls					
			ou must	JAVE 0	ic dar		o cuicui	ute tota				C-		
Cancel										2 Complete		Sa	ve	<u> </u>
Approved Program Title:		Resonance	e Imaging											
Program Code:	199								_					
Credential:	AAS				-	<u> </u>	1		1				1	
Report Date:	7/2019		Program I	Length in N	1onths:	9	21							
Beginning Date:	9/2015		End Date	:			8/2016							
Is this chart for a satellite location? O Yes No														
Is this chart for a program offered 100% via Distance B	Education?	○Yes	No											
					ORTIN	IG PER	OD							
Class Start Date (eg 01/15):	09/15	01/16	04/16	07/16									Total	%
Number Started:	13	4	4	4									25	
Transfers to Another Program:	0	0	0	0						İ			0	0%
Transfers from Another Program:	0	0	0	0									О	0%
Total Starts (+/- Transfers):	13	4	4	4	0	0	0	0	0	0	0	0	25	
Unavailable for Graduation:	0	0	0	0									0	0%
Students Available For Graduation:	13	4	4	4	0	0	0	0	0	0	0	0	25	100%
Withdrawn/Terminated Students:	5	2	0	1									8	32%
Graduates within 150% Program Length:	8	2	4	3	0	0	0	0	0	0	0	0	17	68%
GRADUATION RATE	62%	50%	100%	75%	0%	0%	0%	0%	0%	0%	0%	0%		68%
Graduates - Further Education:	0	0	0	0				İ					0	0%
Graduates - Unavailable for Employment:	0	0	0	0									0	0%
Graduates - Available for Employment:	8	2	4	3	0	0	0	0	0	0	0	0	17	100%
Graduates - Employed in Field:	5	2	4	3		İ	İ			Ï	İ		14	82%
EMPLOYMENT RATE	63%	100%	100%	100%	0%	0%	0%	0%	0%	0%	0%	0%	1	82%
Graduates - Unrelated Occupation:	0	0	0	0		1	10.0				10.0		0	0%
Graduates - Unemployed:	3	0	0	0								1	3	18%
Graduates - Unknown:	0	0	0	0							<u> </u>		0	0%
Non-Graduated Students Who Obtained	0	0	0	0									0	0%
Training Related Employment Employment Rate with	60	100%	100%	100%	N _{9/4}	0%	0%	N _{0/4}	0%	0%	0%	0%	1	82%
Non-Graduated Employed Students	63%	100%	100%	100%	70	0%	70	0%	O 70	0 70	70	0%		02%
	LIC	ENSURE	/ CERT	IFICAT	ION EX	(AMINA	TION P	ASS RA	TES CH	ART				
Licensure / Certification Name:														
1. Class Start Date:	09/15	01/16	04/16	07/16										
2. Number of Graduates:	8	2	4	3									17	
3. # of Graduates Taking Exam:	0	0	0	0									0	
4. # of Graduates Passing Exam:	0	0	0	0									0	
	0	0	0	0	0	0	0	0	0	0	0	0	0	Avg.
5. Percentage of Grads Passing Exam:	0							<u> </u>						




			CD 1 5		AND -	MDI OY	AFNE C	LIART						
		V-		UATION				HART ite total	e					
		10	ou must	SAVE ti	ie G&E	torm to	caicuia	ite totai	5		1	_		<u> </u>
Cancel									~	Complete		Sav	re .	J
Approved Program Title:	Vocationa	l Nursing												
Program Code:	1715													
Credential:	Diploma						1						1	
Report Date:	7/2019		Program I	Length in N	1onths: 🥞		15							
Beginning Date:	6/2016		End Date	:			5/2017							
Is this chart for a satellite location? O Yes No)													
Is this chart for a program offered 100% via Distance	Education?	O Yes	No											
					ORTIN	G PERI	OD							
Class Start Date (eg 01/15):	07/16	10/16	01/17	04/17									Total	%
Number Started:	2	10	6	3									21	
Transfers to Another Program:	0	0	0	0									0	0%
Transfers from Another Program:	0	0	0	0									0	0%
Total Starts (+/- Transfers):	2	10	6	3	0	0	0	0	0	0	0	0	21	
	0	0	0	0									0	0%
Unavailable for Graduation:								•	 					
Students Available For Graduation:	2	10	6	3	0	0	0	0	0	0	0	0	21	100%
Withdrawn/Terminated Students:	0	4	3	2				<u> </u>					9	43%
Graduates within 150% Program Length:	2	6	3	1	0	0	0	0	0	0	0	0	12	57%
GRADUATION RATE	100%	60%	50%	33%	0%	0%	0%	0%	0%	0%	0%	0%		57%
Graduates - Further Education:	0	0	0	0									0	0%
Graduates - Unavailable for Employment:	0	0	0	0									0	0%
Graduates - Available for Employment:	2	6	3	1	0	0	0	0	0	0	0	0	12	100%
Graduates - Employed in Field:	1	5	2	1									9	75%
EMPLOYMENT RATE	50%	83%	67%	100%	0%	0%	0%	0%	0%	0%	0%	0%		75%
Graduates - Unrelated Occupation:	0	0	0	0			10.0						0	0%
Graduates - Unemployed:	1	1	1	0		1	1	1					3	25%
· · / Graduates - Unknown:	0	0	0	0				1					0	0%
Non-Graduated Students Who Obtained							1					<u> </u>		
Training Related Employment	11)	0	0	0									0	0%
Employment Rate with Non-Graduated Employed Students	50%	83%	67%	100%	0%	0%	0%	0%	0%	0%	0%	0%		75%
		ENSURE	/ CER1	TIFICAT	ION EX	AMINA	TION PA	ASS RAT	ES CHA	RT				
Licensure / Certification Name:	BVPNT	10/15	04.447	0447		1	1	1	1	1	1	1	1	1
1. Class Start Date:				04/17				1					12	
2. Number of Graduates:	2	6		1			<u> </u>			1			12	
3. # of Graduates Taking Exam:	1	6	2	1				<u> </u>					10	
4. # of Graduates Passing Exam:	1	5	2	1				<u> </u>					9	
5. Percentage of Grads Passing Exam:	100	83	100	100	0	0	0	0	0	0	0	0	90	Avg.
Licensure / Certification Examination Agency Rate:	0	0	0	0	1	II.				11	11	II.	0	0



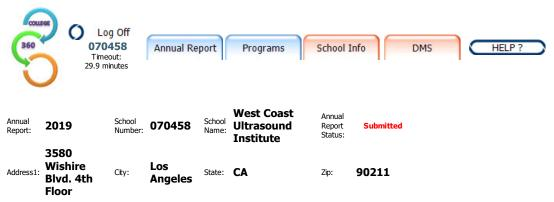
											· · · · · · · · · · · · · · · · · · ·			
			GRAD	UATION	AND E	MPLOY	MENT (CHART						
		Yo	ou must	SAVE ti	he G&E	form t	o calcul	ate tota	als					
Cancel									E	Complete		Sa	ve	
Approved Program Title:	1	Cardiac Ult	rasound ar	nd Congeni	tal Heart	Disease (I	PED Echo)							
Program Code:	170													
Credential:	Diploma				-	<u>a)</u>	1-						1	
Report Date:	7/2019		Program	Length in N	1onths:	9	9							
Beginning Date:	3/2017		End Date	:			2/2018							
Is this chart for a satellite location? ○ Yes														
Is this chart for a program offered 100% via Distance	Education?	○Yes	No		ORTIN	IG PERI	OD							
Chas Chart Date (or 01/15)	04/17	07/17	10/17			1	1			1	1	1	Tate	10,
Class Start Date (eg 01/15):	-	07/17		01/18		-	-	_	_	-		_	Total	%
Number Started:	7	0	0	5									12	<u> </u>
Transfers to Another Program:	0	0	0	0									0	0%
Transfers from Another Program:	0	0	0	0									О	0%
Total Starts (+/- Transfers):	7	0	0	5	0	0	0	0	0	0	0	0	12	1
Unavailable for Graduation:	0	0	0	0									0	0%
Students Available For Graduation:	7	0	0	5	0	0	0	0	0	0	0	0	12	100%
Withdrawn/Terminated Students:	0	0	0	1									1	8%
Graduates within 150% Program Length:	7	0	0	4	0	0	0	0	0	0	0	0	11	92%
GRADUATION RATE	100%	0%	0%	80%	0%	0%	0%	0%	0%	0%	0%	0%		92%
Graduates - Further Education:	0	0	0	0									0	0%
Graduates - Unavailable for Employment:	0	0	0	0									0	0%
Graduates - Available for Employment:	7	0	0	4	0	0	0	0	0	0	0	0	11	100%
Graduates - Employed in Field:	7	0	0	4									11	100%
EMPLOYMENT RATE	100%	0%	0%	100%	0%	0%	0%	0%	0%	0%	0%	0%	Ì	100%
Graduates - Unrelated Occupation:	0	0	0	0									0	0%
Graduates - Unemployed:	0	0	0	0									o	0%
Graduates - Unknown:	0	0	0	0				ĺ	Ì				0	0%
Non-Graduated Students Who Obtained Training Related Employment		0	0	0									0	0%
Employment Rate with Non-Graduated Employed Students	100%	0%	0%	100%	0%	0%	0%	0%	0%	0%	0%	0%		100%
		ENCUE	- / CFP	TETOAT	TON: 5%	/ A BATE! -	TTON 7	ACC P 4	TEC CIT	NDT.				
Licensure / Certification Name:	LIC	ENSUKI	: / CER	IFICAI	ION EX	AMINA	IIION P	ASS KA	TES CH	AKI				
1. Class Start Date:	04/17	07/17	10/17	01/18		1	1		1	1	1		1	
2. Number of Graduates:	7	0	0	4									11	
3. # of Graduates Taking Exam:	0	0	0	0									0	
4. # of Graduates Passing Exam:	0	0	0	0			1						0	
5. Percentage of Grads Passing Exam:	0	0	0	0	0	0	0	0	0	0	0	0	0	Avg.
Licensure / Certification Examination Agency Rate:	0	0	0	0									o	0



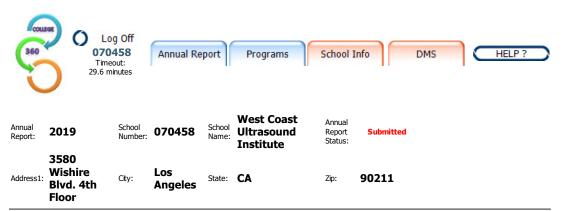
11001														
			GRAD	UATION	AND E	MPLOY	MENT C	HART						
		Yo	ou must	SAVE t	he G&E	form to	calcul	ate tota	ls					
Cancel									5	∠ Complete		Sa	ave	
Approved Program Title:	Magnetic	Resonance	e Imaging	(Short)										
	160													
	Diploma						1		1					
Report Date:	7/2019		Program	Length in N	1onths:		9							
Beginning Date:	3/2017		End Date	:			2/2018							
Is this chart for a satellite location? ○ Yes No														
Is this chart for a program offered 100% via Distance E	ducation?	○Yes	No		PORTIN	G PERI	OD							
Class Start Date (eg 01/15):	04/17	07/17	10/17	01/18									Total	%
	2	0	3	0			1			1			5	
		_					ļ	1	-	1			_	1
Transfers to Another Program:	0	0	0	0			ļ						0	0%
Transfers from Another Program:	0	0	0	0									0	0%
Total Starts (+/-Transfers):	2	0	3	0	0	0	0	0	0	0	0	0	5	
Unavailable for Graduation:	0	0	0	0									0	0%
Students Available For Graduation:	2	0	3	0	0	0	0	0	0	0	0	0	5	100%
Withdrawn/Terminated Students:	1	0	1	0									2	40%
Graduates within 150% Program Length:	1	0	2	0	0	0	0	0	0	0	0	0	3	60%
GRADUATION RATE	50%	0%	67%	0%	0%	0%	0%	0%	0%	0%	0%	0%		60%
Graduates - Further Education:	0	0	0	0									0	0%
Graduates - Unavailable for Employment:	0	0	0	0									0	0%
Graduates - Available for Employment:	1	0	2	0	0	0	0	0	0	0	0	0	3	100%
Graduates - Employed in Field:	1	0	2	0									3	100%
EMPLOYMENT RATE	100%	0%	100%	0%	0%	0%	0%	0%	0%	0%	0%	0%		100%
Graduates - Unrelated Occupation:	0	0	0	0									0	0%
Graduates - Unemployed:	0	0	0	0							Ì		0	0%
Graduates - Unknown:	0	0	0	0			Ì						o	0%
Non-Graduated Students Who Obtained Training Related Employment	0	0	0	0									0	0%
Employment Rate with Non-Graduated Employed Students	100%	0%	100%	0%	0%	0%	0%	0%	0%	0%	0%	0%		100%
1		_					TTON 2	ACC P 4	TEC CIT	NDT.				
	1.70	ENICHE	. / CEP	TETOAT	TON EN			ASS KA	1 ES CH/	3 PC				
Liconcura / Cortification Name:	LIC	ENSURE	/ CERT	IFICAT	ION EX	AMINA	IIONF			-1111				
Licensure / Certification Name: 1. Class Start Date:				1	ION EX	AMINA	110117	1	1		1		1	1
1. Class Start Date:	04/17	07/17 0	1	01/18 0	ION EX	AMINA							3	
Class Start Date: Number of Graduates:	04/17	07/17	10/17	01/18	ION EX	AMINA							3	
Class Start Date: Number of Graduates: # of Graduates Taking Exam:	04/17	07/17	10/17	01/18	ION EX	AMINA								
1. Class Start Date: 2. Number of Graduates: 3. # of Graduates Taking Exam: 4. # of Graduates Passing Exam:	04/17	07/17	10/17	01/18	ION EX	O		0	0	0	0	0	0	Avg.



			UATION										
	Yo	ou must	SAVE th	ne G&E	form to	o calcul	ate total	IS		1			
								₽	2 Complete		Save		
	Cardiova:	scular Sono	ography										
								1					
-i				6	<u> </u>	100		1					
7/2019		Program	Length in M	1onths:	9	36							
10/2013		End Date	:			9/2014							
Education?	○Yes	No											
				ORTIN	G PERI	OD							
10/13	01/14	04/14	07/14									Total	%
0	0	0	0									0	
0	0	0	0									0	0%
0	0	0	0									0	0%
0	0	0	0	0	0	0	0	0	0	0	0	0	
0	0	0	0									0	0%
0	0	0	0	0	0	0	0	0	0	0	0	0	0%
0	0	0	0									0	0%
0	0	0	0	0	0	0	0	0	0	0	0	0	0%
E 0 %	0%	0%	0%	0%	0%	0%	0%	0%	0%	0%	0%		0%
0	0	0	0									0	0%
0	0	0	0		İ							0	0%
0	0	0	0	0	0	o	0	0	0	0	0	0	0%
0	0	0	0					Ì	Ĭ .			0	0%
				0%	0%	0%	0%	0%	0%	0%	0%		0%
0	0	0	0	<u> </u>	1	10 %	10,0	10 %	1070			0	0%
0	0	0	0									0	0%
0					1				1			0	0%
t c					Ì								00/
t	U	U	U					<u> </u>				U	0%
0%	0%	0%	0%	0%	0%	0%	0%	0%	0%	0%	0%		0%
170	FNGUD						4 CC D 4 T		n=				
LIC	ENSURE	: / CER	IFICAL	TON EX	AMINA	IIION P	ASS KAI	IES CHA	KI				
10/13	01/14	04/14	07/14		1	1		1	1	1	1	1	1
0	01/14	0	0//14			1	1	1	1			0	
_lu			0			1						0	
0	∥0	10	II U										
0	0	0			1	1						1	
0 0	0	0	0	0	0	0	0	0	0	0	0	0	Avg.
	199 BS	199 BS	199	BS 7/2019 Program Length in M 10/2013 End Date:	199	199	199	199	Diagnostic Cardiovascular Sonography 199	Diagnostic Cardiovascular Sonography 199	199	Designant: Cardiovascular Sonography 199 1	Desprostic Cardiovascular Sonography 199 199 199 199 195 10/2013 End Date: 9/2014 9/2014 9/2014 9/2014 9/2014 9/2013 End Date: 9/2014 9/2014 9/2013 End Date: 9/2014 9/2

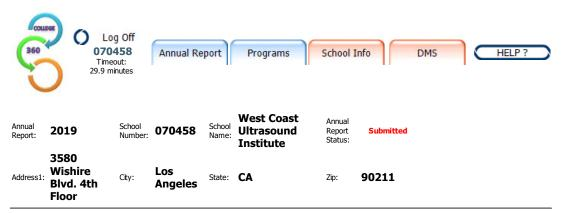


			GRAD	UATION	AND I	EMPLO	MENT	CHART						
		Yo	ou must	SAVE t	he G&I	E form t	o calcu	late tot	als					
Cancel										☑ Complete		Sa	ve	
Approved Program Title:		c Medical S	onography	У										
Program Code:	164													
Credential:	BS													
Report Date:	7/2019		Program	Length in I	4onths:	9	36							
Beginning Date:	10/2013		End Date	:			9/2014							
Is this chart for a satellite location? ○ Yes ⑥ No ❷														
Is this chart for a program offered 100% via Distance E	Education?	○Yes	No)										
				REI	PORTI	NG PER	IOD							
Class Start Date (eg 01/15):	10/13	01/14	04/14	07/14									Total	%
Number Started:	0	0	0	0									0	1
	_							-						00/
Transfers to Another Program:	0	0	0	0					_				0	0%
Transfers from Another Program:	0	0	0	0									0	0%
Total Starts (+/-Transfers):	0	0	0	0	0	0	0	0	0	0	0	0	0	
Unavailable for Graduation:	0	0	0	0									0	0%
Students Available For Graduation:	0	0	0	0	0	0	0	0	0	0	0	0	0	0%
Withdrawn/Terminated Students:	0	0	0	0									0	0%
Graduates within 150% Program Length:	0	0	0	0	0	0	0	0	0	0	0	0	0	0%
GRADUATION RATE	0%	0%	0%	0%	0%	0%	0%	0%	0%	0%	0%	0%		0%
Graduates - Further Education:	0	0	0	0									0	0%
Graduates - Unavailable for Employment:	0	0	0	0			Ì	1		1			0	0%
Graduates - Onavailable for Employment: Graduates - Available for Employment:	0	0	0	0	0	0	0	0	0	0	0	0	0	0%
Graduates - Employed in Field:	0	0	0	0				1					0	0%
EMPLOYMENT RATE		0%	0%	0%	0%	0%	0%	0%	0%	0%	0%	0%		0%
			-	1	0%	0%	0%	0%	U%	0%	0%	0%		_
Graduates - Unrelated Occupation:	0	0	0	0			_	_		-			0	0%
Graduates - Unemployed:	0	0	0	0			_	_					0	0%
Graduates - Unknown:	0	0	0	0									0	0%
Non-Graduated Students Who Obtained Training Related Employment	0	0	0	0									0	0%
Employment Rate with Non-Graduated Employed Students	0%	0%	0%	0%	0%	0%	0%	0%	0%	0%	0%	0%		0%
						7 .								
Licensum / Continuin Non-	LIC	ENSURI	: / CER	ITFICAT	TON EX	XAMIN	ATION F	'ASS RA	TES CH	ART				
Licensure / Certification Name: 1. Class Start Date:	10/13	01/14	04/14	07/14	1						1			\neg
2. Number of Graduates:	0	0	0	0			+	1					0	1
3. # of Graduates Taking Exam:	0	0	0	0						1			0	1
-							-	-						+
4. # of Graduates Passing Exam:	0	0	0	0			-						0	
5. Percentage of Grads Passing Exam:	0	0	0	0	0	0	0	0	0	0	0	0	0	Avg.

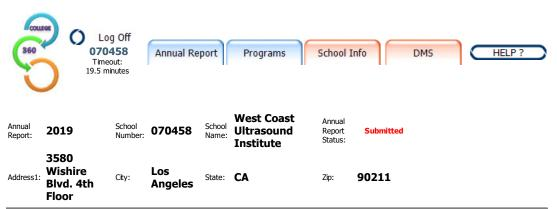


		V-		UATION					1-					
		YC	ou must	SAVE ti	ne G&E	torm to	caicuia	te tota	IS		1		_	
Cancel									$\overline{\mathbf{v}}$	Complete		Save		
Approved Program Title:	Magnetic	Resonance	e Imaging	(Long)										
Program Code:	120													
Credential:	Diploma						1						1	
Report Date:	7/2019		Program I	Length in N	1onths:		15							
Beginning Date:	6/2016		End Date	:			5/2017							
Is this chart for a satellite location? O Yes No														
Is this chart for a program offered 100% via Distance I	Education?	○Yes	No											
					ORTIN	G PERI	OD							
Class Start Date (eg 01/15):	07/16	10/16	01/17	04/17									Total	%
Number Started:	0	0	0	0									0	
Transfers to Another Program:	0	0	0	0									0	0%
Transfers from Another Program:	0	0	0	0									0	0%
Total Starts (+/- Transfers):	0	0	0	0	0	0	0	0	0	0	0	0	0	
Unavailable for Graduation:	0	0	0	0									0	0%
Students Available For Graduation:	0	0	0	0	0	0	0	0	0	0	0	0	0	0%
Withdrawn/Terminated Students:	0	0	0	0									0	0%
Graduates within 150% Program Length:	0	0	0	0	0	0	0	0	0	0	0	0	0	0%
GRADUATION RATE	0%	0%	0%	0%	0%	0%	0%	0%	0%	0%	0%	0%		0%
Graduates - Further Education:	0	0	0	0									О	0%
	0	0	0	0									0	0%
Graduates - Unavailable for Employment: Graduates - Available for Employment:	0	0	0	0	0	0	0	0	0	0	0	0	0	0%
	0	0	0	0									0	0%
Graduates - Employed in Field:	_												0	<u> </u>
EMPLOYMENT RATE		0%	0%	0%	0%	0%	0%	0%	0%	0%	0%	0%		0%
Graduates - Unrelated Occupation:	0	0	0	0						1			0	0%
Graduates - Unemployed:	0	0	0	0				<u> </u>					0	0%
Graduates - Unknown:	0	0	0	0									0	0%
Non-Graduated Students Who Obtained Training Related Employment	0	0	0	0									0	0%
Employment Rate with Non-Graduated Employed Students	0%	0%	0%	0%	0%	0%	0%	0%	0%	0%	0%	0%		0%
								-17	•	-17-	15-		1	-15
	LIC	ENSURE	/ CER1	TIFICAT	ION EX	AMINA	TION P	ASS RAT	TES CHA	RT				
Licensure / Certification Name:	07/46	10/16	04.447	0447		1			1	1	1		1	
Class Start Date: Number of Graduates:	07/16	10/16 0	01/17	04/17		1							0	
	0	0	0			1	-						0	
3. # of Graduates Taking Exam:				0		<u> </u>	-			1				1
4. # of Graduates Passing Exam:	0	0	0	0									0	
5. Percentage of Grads Passing Exam:		0	0	0	0	0	0	0	0	0	0	0	0	Avg.
Licensure / Certification Examination Agency Rate:	0	0	U	0		<u> </u>				<u> </u>			U	0


1 of 1 10/8/2019, 2:45 PM



				UATION										
	1	Yo	ou must	SAVE th	ne G&E	form to	calcula	te total	S					
Cancel									₽	Complete		Save		
Approved Program Title:		Vascular	Sonograph	У										
Program Code:	164													
Credential:	AAS				6	<u> </u>								
Report Date:	7/2019		Program I	Length in M	1onths: [©]		21							
Beginning Date:	9/2015		End Date	:			8/2016							
Is this chart for a satellite location? OYes No)													
Is this chart for a program offered 100% via Distance	Education?	○Yes	No											
					ORTIN	G PERI	OD							
Class Start Date (eg 01/15):	09/15	01/16	04/16	07/16									Total	%
Number Started:	0	0	0	0									0	
Transfers to Another Program:	0	0	0	0									0	0%
Transfers from Another Program:	0	0	0	0									0	0%
Total Starts (+/- Transfers):	0	0	0	0	0	0	0	0	0	0	0	0	0	
Unavailable for Graduation:	0	0	0	0									0	0%
Students Available For Graduation:	0	0	0	0	0	0	0	0	0	0	0	0	0	0%
Withdrawn/Terminated Students:	0	0	0	0									0	0%
Graduates within 150% Program Length:	0	0	0	0	0	0	0	0	0	0	0	0	0	0%
GRADUATION RATE	0%	0%	0%	0%	0%	0%	0%	0%	0%	0%	0%	0%		0%
Graduates - Further Education:	0	0	0	0		İ							0	0%
Graduates - Unavailable for Employment:	0	0	0	0						İ			0	0%
Graduates - Available for Employment:	0	0	0	0	0	0	0	0	0	0	0	0	0	0%
Graduates - Employed in Field:	0	0	0	0									0	0%
EMPLOYMENT RATE		0%	0%		0%	0%	0%	0%	0%	0%	0%	0%	1	0%
Graduates - Unrelated Occupation:	0	0	0	0	U %	0%	0%	0%	0%	0%	0%	0%	0	0%
Graduates - Unemployed:							1		1	1			0	0%
. ,	0	0	0	0						<u> </u>			1	1
Graduates - Unknown:	0	0	0	0									0	0%
Non-Graduated Students Who Obtained Training Related Employment		0	0	0									0	0%
Employment Rate with Non-Graduated Employed Students	0%	0%	0%	0%	0%	0%	0%	0%	0%	0%	0%	0%		0%
 	LIC	ENSURE	/ CERT	IFICAT	ION EX	AMINA	TION P	ASS RAT	ES CHA	RT				
Licensure / Certification Name:	00/45	04.44	0446	07/46		1	1	1	1	1	1	1	1	
1. Class Start Date:	09/15	01/16	04/16	07/16				1					0	\vdash
2. Number of Graduates:	0	0	0	0									0	\vdash
3. # of Graduates Taking Exam:						-				<u> </u>			1	
4. # of Graduates Passing Exam:	0	0	0	0									0	A.:-
5. Percentage of Grads Passing Exam:	0	0	0		0	0	0	0	0	0	0	0	0	Avg.
Licensure / Certification Examination Agency Rate:	0	0	0	0		<u> </u>				<u> </u>			0	0



				UATION										
		Yo	ou must	SAVE t	ne G&E	form to	calcula	ate tota	ls		1			
Cancel									<u> </u>	Complete		Save		
	RN to BSI	N .	1											
Program Code:	1799								-					
	BSN				-				1				1	
Report Date:	7/2019		Program	Length in N	1onths: 4		21							
Beginning Date:	9/2015		End Date	:			8/2016							
Is this chart for a satellite location? ○ Yes ● No ❷														
Is this chart for a program offered 100% via Distance E	ducation?	○Yes	No		ODTIN	C DEDI	OD							
	00/15	04/46	04/16		ORIIN	G PERI	OD	1		1	1	1	1	1
Class Start Date (eg 01/15):	09/15	01/16	04/16	0//16			<u> </u>	<u> </u>					Total	%
Number Started:	0	0	0	0									0	
Transfers to Another Program:	0	0	0	0									0	0%
Transfers from Another Program:	0	0	0	0									0	0%
Total Starts (+/- Transfers):	0	0	0	0	0	0	0	0	0	0	0	0	0	
Unavailable for Graduation:	0	0	0	0									0	0%
	0	0	0	0	0	0	0	0	0	0	0	0	0	0%
Withdrawn/Terminated Students:	0	0	0	0									0	0%
Graduates within 150% Program Length:	0	0	0	0	0	0	0	0	0	0	0	0	0	0%
GRADUATION RATE	0%	0%	0%	0%	0%	0%	0%	0%	0%	0%	0%	0%		0%
Graduates - Further Education:	0	0	0	0						ĺ			0	0%
Graduates - Unavailable for Employment:	0	0	0	0									0	0%
Graduates - Available for Employment:	0	0	0	0	0	0	0	0	0	0	0	0	0	0%
Graduates - Employed in Field:	0	0	0	0									0	0%
EMPLOYMENT RATE	0%	0%	0%	0%	0%	0%	0%	0%	0%	0%	0%	0%		0%
Graduates - Unrelated Occupation:	0	0	0	0		İ							0	0%
Graduates - Unemployed:	0	0	0	0		İ							0	0%
Graduates - Unknown:	0	0	0	0			Ì						0	0%
Non-Graduated Students Who Obtained Training Related Employment	0	0	0	0									0	0%
Employment Rate with Non-Graduated Employed Students	0%	0%	0%	0%	0%	0%	0%	0%	0%	0%	0%	0%		0%
	וזרי	ENSLIPE	/ CFPT	TIFICAT	ION FY	ΔΜΤΝΔ	TION P	ASS RAT	TES CH	ART				
			, 3=.0											
Licensure / Certification Name:			04/16	07/16			1	1						
,	09/15	01/16	04/16	07/10										
1. Class Start Date:	09/15 0	01/16 0	04/16	0									0	
1. Class Start Date:													0	
Class Start Date: Number of Graduates:	0	0	0	0										
Class Start Date: Number of Graduates: # of Graduates Taking Exam: # of Graduates Passing Exam:	0	0	0	0	0	0	0	0	0	0	0	0	0	Avg.



				UATION					1-					
	1	Yo	ou must	SAVE th	ne G&E	form to	calcula	ate total	s		1			
Cancel									₽	Complete		Save		
Approved Program Title:		cular Tech	nician						1					
Program Code:	102								1					
Credential:	Diploma		<u> </u>		6		1_						1	
Report Date:	7/2019		Program	Length in M	1onths: [©]		9							
Beginning Date:	3/2017		End Date	:			2/2018							
Is this chart for a satellite location? ○ Yes ● No 🥝)													
Is this chart for a program offered 100% via Distance	Education?	○Yes	No											
					ORTIN	G PERI	OD							
Class Start Date (eg 01/15):	04/17	07/17	10/17	01/18									Total	%
Number Started:	0	0	0	0									0	
Transfers to Another Program:	0	0	0	0									0	0%
Transfers from Another Program:	0	0	0	0									0	0%
Total Starts (+/- Transfers):	0	0	0	0	0	0	0	0	0	0	0	0	0	Î
Unavailable for Graduation:	0	0	0	0									0	0%
Students Available For Graduation:	0	0	0	0	0	0	0	0	0	0	0	0	0	0%
Withdrawn/Terminated Students:	0	0	0	0									0	0%
Graduates within 150% Program Length:	0	0	0	0	0	0	0	0	0	0	0	0	0	0%
GRADUATION RATE	0%	0%	0%	0%	0%	0%	0%	0%	0%	0%	0%	0%		0%
Graduates - Further Education:	0	0	0	0						ĺ			0	0%
Graduates - Unavailable for Employment:	0	0	0	0		İ		İ	İ				0	0%
Graduates - Available for Employment:	0	0	0	0	0	0	0	0	0	0	0	0	0	0%
Graduates - Employed in Field:	0	0	0	0				1		i i			0	0%
EMPLOYMENT RATE		0%	0%		0%	0%	0%	0%	0%	0%	0%	0%		0%
Graduates - Unrelated Occupation:	0	0	0	0	U 70	0 70	0 %	0%	0 %	0 70	0 70	0 70	0	0%
Graduates - Unemployed:	0	0	0	0									0	0%
. ,	0	0	0	0		1				1			0	0%
Graduates - Unknown: Non-Graduated Students Who Obtained		0	U	0			1						0	0%
Training Related Employment		0	0	0									0	0%
Employment Rate with Non-Graduated Employed Students	0%	0%	0%	0%	0%	0%	0%	0%	0%	0%	0%	0%		0%
	LIC	ENSURE	: / CERT	IFICAT	TON EX	AMINA	I ION P	ASS RAT	ES CHA	KT				
Licensure / Certification Name:	04/17	07/17	10/17	01/10		1	1	1	1	1	1	1	1	1
Class Start Date: Number of Graduates:	04/17	07/17	10/17 0	01/18				1					0	1
	0	0	0	0		1	-	1					0	+
3. # of Graduates Taking Exam:							-	-					1	1
4. # of Graduates Passing Exam:	0	0	0	0									0	1
5. Percentage of Grads Passing Exam:	0	0	0		0	0	0	0	0	0	0	0	0	Avg.
Licensure / Certification Examination Agency Rate:	0	0	0	0				<u> </u>	<u> </u>	<u> </u>			0	0



Ontario Campus



3700 E. Inland

Address1: Empire City: Ontario State: CA Zip: 91764

Blvd. Ste. 235

			CDAD	UATION	AND	EMDI OV	MENT (LADT						
		Y						ate tota	ıls					
			Ju muse	JAVE G	ic dai		o cuicui	ute tota				C-	112	<u> </u>
Cancel										✓ Complete		Sa	ve	
Approved Program Title:	Cardiovas	cular Sono	graphy											
Program Code:	164													
Credential:	AAS								-				1	
Report Date:	7/2019		Program	Length in N	1onths:	2)	21							
Beginning Date:	9/2015		End Date	:			8/2016							
Is this chart for a satellite location? ○Yes ● No 🥙)													
Is this chart for a program offered 100% via Distance		○Yes	No											
	1				PORTIN	IG PER	IOD							
Class Start Date (eg 01/15):	09/15	01/16	04/16	07/16									Total	%
Number Started:	15	11	4	6									36	ĺ
Transfers to Another Program:	0	0	0	0									0	0%
Transfers from Another Program:	0	0	0	0									0	0%
Total Starts (+/- Transfers):	15	11	4	6	0	0	0	0	0	0	0	0	36	
Unavailable for Graduation:	0	0	0	0									0	0%
Students Available For Graduation:	15	11	4	6	0	0	0	0	0	0	0	0	36	100%
Withdrawn/Terminated Students:	8	2	2	4							İ	İ	16	44%
Graduates within 150% Program Length:	7	9	2	2	0	0	0	0	0	0	0	0	20	56%
GRADUATION RATE	47%	82%	50%	33%	0%	0%	0%	0%	0%	0%	0%	0%		56%
Graduates - Further Education:	0	0	0	0									0	0%
Graduates - Unavailable for Employment: 🥝	0	0	0	0									0	0%
Graduates - Available for Employment:	7	9	2	2	0	0	o	0	0	0	0	0	20	100%
Graduates - Employed in Field:	4	8	2	2									16	80%
EMPLOYMENT RATE	57%	89%	100%	100%	0%	0%	0%	0%	0%	0%	0%	0%		80%
Graduates - Unrelated Occupation:	0	0	0	0									0	0%
Graduates - Unemployed:	3	1	0	0				i					4	20%
Graduates - Unknown:	0	0	0	0									О	0%
Non-Graduated Students Who Obtained Training Related Employment		0	0	0									0	0%
Employment Rate with Non-Graduated Employed Students	57%	89%	100%	100%	0%	0%	0%	0%	0%	0%	0%	0%		80%
		ENCUE	- / CFP		101: 5	/ A b/ Th' /	TION	ACC D	TEC CIT	ADT				
Licensure / Certification Name:	LIC	ENSURE	/ CER	IFICAT	TON EX	AMINA	ATTON P	ASS RA	IES CH/	AKI				
Class Start Date:	09/15	01/16	04/16	07/16		1			1	1				
2. Number of Graduates:	7	9	2	2		1		1	i	-i		1	20	1
3. # of Graduates Taking Exam:	0	0	0	0		1	1		1	<u> </u>			0	i i
4. # of Graduates Passing Exam:	0	0	0	0							<u> </u>		0	
T. # OI GIAUUALES PASSINY EXAIII.	l O	Įυ	l O	Įυ	I	1			1	1	I		llo.	I

1 of 2 10/11/2019, 6:21 PM

Blvd. Ste. 235

Graduates - Unknown:

Employment Rate with

Non-Graduated Employed Students

Non-Graduated Students Who Obtained

Training Related Employment

0%

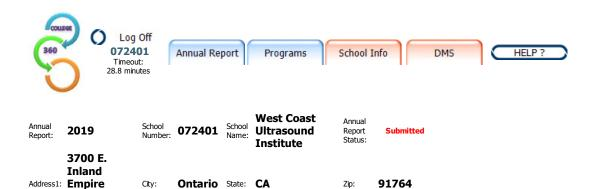
0%

76%

0

0%

0%



GRADUATION AND EMPLOYMENT CHART You must SAVE the G&E form to calculate totals Cancel ☑ Complete Save Approved Program Title: Diagnostic Medical Sonography 164 Program Code: Credential: AAS Report Date: 7/2019 Program Length in Months: 🥙 9/2015 End Date: 8/2016 Beginning Date: Is this chart for a satellite location? ○ Yes ● No Is this chart for a program offered 100% via Distance Education? ○Yes ● No �� REPORTING PERIOD 09/15 | 01/16 | 04/16 | 07/16 Class Start Date (eg 01/15): Total Number Started: 21 27 26 20 0 0 0 0 0 0% Transfers to Another Program: 0% Transfers from Another Program: 0 0 0 21 20 94 Total Starts (+/- Transfers): 27 26 0 0 0 0 0 0 0 0 0 Unavailable for Graduation: 🤎 0 0 21 Students Available For Graduation: 27 26 20 0 0 0 0 0 0 0 100% Withdrawn/Terminated Students: 10 14 17 51% 11 13 9 13 0 0 0 0 0 0 0 46 49% Graduates within 150% Program Length: 0 **GRADUATION RATE 52% 48**% 35% 65% 0% 0% 0% 0% 49% 0 0 0 0% 0 Graduates - Further Education: 0 0 0% 0 0 Graduates - Unavailable for Employment: 🤎 Graduates - Available for Employment: 11 13 13 0 0 0 46 100% 7 10 35 76% Graduates - Employed in Field: 11 **EMPLOYMENT RATE 91% 85**% 54% 0% 0% 0% 76% **78**% 0% 0% 0% 0 n 0 0 0% Graduates - Unrelated Occupation: 6 Graduates - Unemployed: 1 2 2 24%

LICENSURE / CERTIFICATION EXAMINATION PASS RATES CHART Licensure / Certification Name: 1. Class Start Date: 09/15 01/16 04/16 07/16 2. Number of Graduates: 11 13 13 46 0 0 3. # of Graduates Taking Exam: 0 0 0 0 0 0 n 4. # of Graduates Passing Exam: 0 0 0 0 5. Percentage of Grads Passing Exam: 0 0 O 0 lo| 0 0 O 0 0 Avg.

0

0

54%

0%

0%

0

0

91%

0


85%

0

0

78%

1 of 2 10/11/2019, 6:31 PM



3700 E. Inland

Address1: Empire City: Ontario State: CA Zip: 91764

Blvd. Ste. 235

			GRADI	UATION	AND E	MPLOYI	MENT C	HART						
		Yo				form to			ls					
Cancel									V	Complete		Sav	/e	
Approved Program Title:	Magnetic	Resonance	e Imaging											
Program Code:	170													
Credential:	AAS												1	
Report Date:	7/2019		Program I	Length in N	1onths:		21							
Beginning Date:	9/2015		End Date:	:			8/2016							
Is this chart for a satellite location? O Yes No)													
Is this chart for a program offered 100% via Distance	Education?	○ Yes	No		ORTIN	IG PERIO	OD .							
Class Start Date (eg 01/15):	09/15	01/16	04/16	07/16									Total	%
Number Started:	7	6	4	3									20	
Transfers to Another Program:	0	0	0	0									0	0%
Transfers from Another Program:	0	0	0	0									0	0%
Total Starts (+/-Transfers):	7	6	4	3	0	0	0	0	0	0	0	0	20	
Unavailable for Graduation:	0	0	0	0									0	0%
Students Available For Graduation:	7	6	4	3	0	0	0	0	0	0	0	0	20	100%
Withdrawn/Terminated Students:	4	2	2	1									9	45%
Graduates within 150% Program Length:	3	4	2	2	0	0	0	0	0	0	0	0	11	55%
GRADUATION RATE	43%	67%	50%	67%	0%	0%	0%	0%	0%	0%	0%	0%		55%
Graduates - Further Education:	0	0	0	0									0	0%
Graduates - Unavailable for Employment:	0	0	0	0									o	0%
Graduates - Available for Employment:	3	4	2	2	0	0	o	0	0	0	0	0	11	100%
Graduates - Employed in Field:	2	3	2	2									9	82%
EMPLOYMENT RATE	67%	75%	100%	100%	0%	0%	0%	0%	0%	0%	0%	0%		82%
Graduates - Unrelated Occupation:	0	0	0	0									o	0%
Graduates - Unemployed:	1	1	0	0									2	18%
Graduates - Unknown:	0	0	0	0									0	0%
Non-Graduated Students Who Obtained Training Related Employment		0	0	0									0	0%
Employment Rate with Non-Graduated Employed Students	67%	75%	100%	100%	0%	0%	0%	0%	0%	0%	0%	0%		82%
	LIC	FNSIIP	: / CFDT	TETCAT	TON FY	(AMINA	TTON P	ASS RAT	FS CHA	RT				
Licensure / Certification Name:		,,,,,,,,,,,,,,,,,,,,,,,,,,,,,,,,,,,,,	., CLRI		-U:1 L/		. 2011 17	JU KAI	_5 CI IA					
1. Class Start Date:	09/15	01/16	04/16	07/16								1		
Number of Graduates:	3	4		2		i		Ì		i –		Ì	11	
3. # of Graduates Taking Exam:	0	0	0	0									0	
4. # of Graduates Passing Exam:	0	0	0	0									0	
5. Percentage of Grads Passing Exam:	0	0	0	0	0	0	0	0	0	0	0	0	0	Avg.

1 of 2 10/11/2019, 6:35 PM




3700 E. Inland

Address1: Empire City: Ontario State: CA Zip: 91764

Blvd. Ste. 235

			GRAD	IOITAU	AND	EMPLO'	YMENT	CHART						
		Yo	ou must	SAVE t	he G&	E form 1	o calcu	late tota	als					
Cancel										☑ Complete			Save	
Approved Program Title:	Vocationa	al Nursing												
Program Code:	1715													
Credential:	Diploma													
Report Date:	7/2019		Program	Length in	Months:	②	15							
Beginning Date:	6/2016		End Date	2:			5/2017							
Is this chart for a satellite location? ○Yes ⑥No ��)													
Is this chart for a program offered 100% via Distance	Education?	○Yes	No)										
					PORTI	NG PER	IOD							
Class Start Date (eg 01/15):	07/16	10/16	01/17	04/17									Total	%
Number Started:	20	21	9	21									71	
Transfers to Another Program:	0	0	0	0									0	0%
Transfers from Another Program:	0	0	0	0									0	0%
Total Starts (+/- Transfers):	20	21	9	21	0	0	0	0	0	0	0	0	71	
Unavailable for Graduation:	0	0	0	0									0	0%
Students Available For Graduation:	20	21	9	21	0	0	0	0	0	0	0	0	71	100%
Withdrawn/Terminated Students:	7	10	6	9									32	45%
Graduates within 150% Program Length:	13	11	3	12	0	0	0	0	0	0	0	0	39	55%
GRADUATION RATE	65%	52%	33%	57%	0%	0%	0%	0%	0%	0%	0%	0%		55%
Graduates - Further Education:	0	0	0	0									o	0%
Graduates - Unavailable for Employment: 🥹	0	0	0	0									0	0%
Graduates - Available for Employment:	13	11	3	12	0	0	o	0	0	0	0	0	39	100%
Graduates - Employed in Field:	10	11	2	9									32	82%
EMPLOYMENT RATE	77%	100%	67%	75%	0%	0%	0%	0%	0%	0%	0%	0%		82%
Graduates - Unrelated Occupation:	0	0	0	0									0	0%
Graduates - Unemployed:	3	0	1	3									7	18%
Graduates - Unknown:	0	0	0	0									0	0%
Non-Graduated Students Who Obtained Training Related Employment		0	0	0									o	0%
Employment Rate with Non-Graduated Employed Students	77%	100%	67%	75%	0%	0%	0%	0%	0%	0%	0%	0%		82%
		ENSURE	/ CER	TIFICAT	ION E	XAMIN	ATION I	PASS RA	TES CH	ART				
Licensure / Certification Name:	BVPNT	1	1	1	1						1			
1. Class Start Date:	07/16	10/16	01/17	04/17	<u> </u>		_	_	_	_				-
2. Number of Graduates:	13	11	3	12	<u> </u>	_		_		_			39	
3. # of Graduates Taking Exam:	13	11	3	9									36	
1. # of Graduates Passing Exam:	13	10	3	9	ļ								35	
5. Percentage of Grads Passing Exam:	100	91	100	100	0	0	0	0	0	0	0	0	97	Avg.



3700 E. Inland

Address1: Empire City: Ontario State: CA Zip: 91764

Blvd. Ste. 235

			CDAD		LAND	- 1401 0	/A4FAIT /	CLIADT						
		V		UATION					de.					
	1	10	ou must	SAVE	ne G&I	: rorm t	o caicu	late tota	IIS		1			
Cancel									E	☑ Complete		S	ave	
Approved Program Title:		Cardiac Ult	rasound &	Congenita	l Heart D	isease (PE	D Echo)							
Program Code:	170													
Credential:	Diploma													
Report Date:	7/2019		Program	Length in I	Months:	2)	9							
Beginning Date:	3/2017		End Date	:			2/2018							
Is this chart for a satellite location? ○ Yes)													
Is this chart for a program offered 100% via Distance I	Education?	○Yes	No)										
	1				PORTI	IG PER	[OD							
Class Start Date (eg 01/15):	04/17	07/17	10/17	01/18									Total	%
Number Started:	5	0	0	0									5	
Transfers to Another Program:	0	0	0	0									0	0%
Transfers from Another Program:	0	0	0	0									0	0%
Total Starts (+/-Transfers):	5	0	0	0	0	0	0	0	0	0	0	0	5	
Unavailable for Graduation:	0	0	0	0									o	0%
Students Available For Graduation:	5	0	0	0	0	0	0	0	0	0	0	0	5	100%
Withdrawn/Terminated Students:	2	0	0	0									2	40%
Graduates within 150% Program Length:	3	0	0	0	0	0	0	0	0	0	0	0	3	60%
GRADUATION RATE	60%	0%	0%	0%	0%	0%	0%	0%	0%	0%	0%	0%		60%
Graduates - Further Education:	0	0	0	0									0	0%
Graduates - Unavailable for Employment:	0	0	0	0									0	0%
Graduates - Available for Employment:	3	0	0	0	0	0	0	0	0	0	0	0	3	100%
Graduates - Employed in Field:	3	0	0	0									3	100%
EMPLOYMENT RATE	100%	0%	0%	0%	0%	0%	0%	0%	0%	0%	0%	0%		100%
Graduates - Unrelated Occupation:	0	0	0	0									0	0%
Graduates - Unemployed:	0	0	0	0									0	0%
Graduates - Unknown:	0	0	0	0									О	0%
Non-Graduated Students Who Obtained Training Related Employment		0	0	0									0	0%
Employment Rate with Non-Graduated Employed Students	100%	0%	0%	0%	0%	0%	0%	0%	0%	0%	0%	0%		100%
	1.70	- NCUS	- / 655		TON 5	/ A DATE! /	TTON: 5	NACC P.	TEC 6::	ADT				
Licensum / Continue Nove	LIC	ENSUR	/ CER	ITFICAT	TON E	AMINA	VIION F	PASS RA	I ES CH	4K I				
Licensure / Certification Name:	04/17	07/17	10/17	01/10		1					1			
1. Class Start Date:	04/17	07/17	10/17	01/18	<u> </u>	1		-	-	-	1			1
2. Number of Graduates:	3	0	0	1		-	-		-	-	1	_	3	1
3. # of Graduates Taking Exam:	0	0	0	0									0	
4. # of Graduates Passing Exam:	0	0	0	0	<u> </u>		_	1-		1	ļ		0	<u> </u>
5. Percentage of Grads Passing Exam:	0	0	0	0	0	0	0	0	0	0	0	0	0	Avg.

1 of 2 10/11/2019, 6:38 PM




3700 E. Inland

Address1: Empire City: Ontario State: CA Zip: 91764


Blvd. Ste. 235

			GRAD	NOITAU	AND	EMPLO	MENT	CHART						
		Yo	ou must	SAVE t	he G&	E form t	o calcu	late tota	ils					
Cancel									E	☑ Complete		Sa	ave	10
Approved Program Title:	Magnetic	Resonanc	e Imaging	(Short)										
Program Code:	170													
Credential:	Diploma													
Report Date:	7/2019		Program	Length in I	Months:	?	9							
Beginning Date:	3/2017		End Date	:			2/2018							
Is this chart for a satellite location? ○Yes ⑥No ��														
Is this chart for a program offered 100% via Distance E	Education?	○ Yes	No											
, j					PORTI	NG PER	IOD							
Class Start Date (eg 01/15):	04/17	07/17	10/17	01/18									Total	%
Number Started:	1	0	0	0									1	
Transfers to Another Program:	0	0	0	0									0	0%
Transfers from Another Program:	0	0	0	0									0	0%
Total Starts (+/- Transfers):	1	0	0	0	0	0	0	0	0	0	0	0	1	
Unavailable for Graduation:	0	0	0	0									o	0%
Students Available For Graduation:	1	0	0	0	0	0	0	0	0	0	0	0	1	100%
Withdrawn/Terminated Students:	0	0	0	0									0	0%
Graduates within 150% Program Length:	1	0	0	0	0	0	0	0	0	0	0	0	1	100%
GRADUATION RATE	100%	0%	0%	0%	0%	0%	0%	0%	0%	0%	0%	0%		100%
Graduates - Further Education:	0	0	0	0									0	0%
Graduates - Unavailable for Employment:	0	0	0	0									0	0%
Graduates - Available for Employment:	1	0	0	0	0	0	0	0	0	0	0	0	1	100%
Graduates - Employed in Field:	1	0	0	0									1	100%
EMPLOYMENT RATE	100%	0%	0%	0%	0%	0%	0%	0%	0%	0%	0%	0%		100%
Graduates - Unrelated Occupation:	0	0	0	0									0	0%
Graduates - Unemployed:	0	0	0	0									0	0%
Graduates - Unknown:	0	0	0	0									0	0%
Non-Graduated Students Who Obtained Training Related Employment		0	0	0									0	0%
Employment Rate with Non-Graduated Employed Students	100%	0%	0%	0%	0%	0%	0%	0%	0%	0%	0%	0%		100%
	1.70	ENCLIP	- / CEP	TTET CAT	TON 5	V A M T B 1	TTON F	ACC DA	TEC C!!	ADT				
Licensure / Certification Name:	LIC	ENSUKI	. / CER	ITFICAL	TON E	VAMILIA	411ON P	PASS RA	1E5 CH	HK I				
1. Class Start Date:	04/17	07/17	10/17	01/18					1					1
2. Number of Graduates:	1	0	0	0	1		_			i			1	i
3. # of Graduates Taking Exam:	0	0	0	0						<u> </u>			0	i
4. # of Graduates Passing Exam:	0	0	0	0									0	
			1			_			_	_	l		11	

1 of 2 10/11/2019, 6:37 PM




			CDADI	LIATION	IAND	EMPLOY	MENT (CHADT						
		Yo				E form to			ıls					
			ya mase	OAT L	iic Gui	- 101111 0	Cuicu	ute tota				C		
Cancel										∠ Complete		Sav	re	
Approved Program Title:		Cardiovas	scular Sono	ography										
Program Code:	164													
Credential:	BS					<u> </u>	7		-					
Report Date:	7/2019		Program	Length in I	Months:	9	36							
Beginning Date:	10/2013		End Date	:			9/2014							
Is this chart for a satellite location? ○ Yes														
Is this chart for a program offered 100% via Distance B	Education?	○Yes	No											
					PORTI	NG PERI	OD							
Class Start Date (eg 01/15):	10/13	01/14	04/14	07/14									Total	%
Number Started:	0	0	0	0		Î	1			Ì			0	
Transfers to Another Program:	0	0	0	0		Ť				1			0	0%
Transfers from Another Program:	0	0	0	0									0	0%
Total Starts (+/- Transfers):	0	0	0	0	0	0	0	0	0	0	0	0	0	
Unavailable for Graduation:	0	0	0	0									0	0%
Students Available For Graduation:	0	0	0	0	0	0	0	0	0	0	0	0	0	0%
Withdrawn/Terminated Students:	0	0	0	0		İ							0	0%
Graduates within 150% Program Length:	0	0	0	0	0	0	0	0	0	0	0	0	0	0%
GRADUATION RATE	0%	0%	0%	0%	0%	0%	0%	0%	0%	0%	0%	0%		0%
Graduates - Further Education:	0	0	0	0									0	0%
Graduates - Unavailable for Employment: 🤍	0	0	0	0									o	0%
Graduates - Orlavallable for Employment:	0	0	0	0	0	0	0	0	0	0	0	0	0	0%
Graduates - Employed in Field:	0	0	0	0									0	0%
EMPLOYMENT RATE		0%	0%	0%	0%	0%	0%	0%	0%	0%	0%	0%		0%
	0	0	0	0	0%	0%	U%	0%	0%	0%	0%	0%	0	0%
Graduates - Unrelated Occupation: Graduates - Unemployed:	0	0	0	0	<u> </u>		1			1			0	0%
. ,	_						1			1				
Graduates - Unknown:	0	0	0	0		1							0	0%
Non-Graduated Students Who Obtained Training Related Employment	0	0	0	0				_					0	0%
Employment Rate with Non-Graduated Employed Students	0%	0%	0%	0%	0%	0%	0%	0%	0%	0%	0%	0%		0%
	וזרי	ENSLIRE	/ CFR1	TIFICAT	TON F	XAMINA	TION P	ASS RA	TES CH	\RT				
Licensure / Certification Name:			-, -											
1. Class Start Date:	10/13	01/14	04/14	07/14										
2. Number of Graduates:	0	0	0	0									0	
3. # of Graduates Taking Exam:	0	0	0	0									0	
4. # of Graduates Passing Exam:	0	0	0	0									0	
5. Percentage of Grads Passing Exam:	0	0	0	0	0	0	0	0	0	0	0	0	0	Avg.



			CDAD	LIATION	AND	EMDI OV	MENT 4	CUADT						
		V				EMPLOY E form to			ıle					
		- 10	ou must	JAVL U	ie Gai	- 101111 (Calcu	ate tota	113		1			
Cancel										∠ Complete		Sav	e	
Approved Program Title:	Diagnostic	Medical S	Sonography	,										
Program Code:	164													
Credential:	BS						7		_					
Report Date:	7/2019		Program	Length in I	1onths:	?)	36							
Beginning Date:	10/2013		End Date	:			9/2014							
Is this chart for a satellite location? ○ Yes ⑥ No ②														
Is this chart for a program offered 100% via Distance B		OVec	No											
13 tils chart for a program officied 100% via Distance i	_uucauon:	0103	9110 -		ORTI	NG PERI	OD							
Class Start Date (eg 01/15):	10/13	01/14	04/14	07/14									Total	%
Number Started:	_	0	0										_	1.0
	0			0			1						0	1
Transfers to Another Program:	0	0	0	0		_	<u> </u>						0	0%
Transfers from Another Program:	0	0	0	0									0	0%
Total Starts (+/-Transfers):	0	0	0	0	0	0	0	0	0	0	0	0	0	
Unavailable for Graduation:	0	0	0	0									o	0%
Students Available For Graduation:	0	0	0	0	0	0	0	0	0	0	0	0	0	0%
Withdrawn/Terminated Students:	0	0	0	0									0	0%
Graduates within 150% Program Length:	0	0	0	0	0	0	0	0	0	0	0	0	0	0%
GRADUATION RATE	0%	0%	0%	0%	0%	0%	0%	0%	0%	0%	0%	0%	i	0%
	0	0	0	0									0	0%
Graduates - Further Education:						-	1							_
Graduates - Unavailable for Employment: 💜	0	0	0	0			<u> </u>			ļ			0	0%
Graduates - Available for Employment:	0	0	0	0	0	0	0	0	0	0	0	0	0	0%
Graduates - Employed in Field:	0	0	0	0									0	0%
EMPLOYMENT RATE	0%	0%	0%	0%	0%	0%	0%	0%	0%	0%	0%	0%		0%
Graduates - Unrelated Occupation:	0	0	0	0									0	0%
Graduates - Unemployed:	0	0	0	0									0	0%
Graduates - Unknown:	0	0	0	0									0	0%
Non-Graduated Students Who Obtained	0	0	0	0									0	0%
Training Related Employment Employment Rate with								-	1.	1_				-
Non-Graduated Employed Students	0%	0%	0%	0%	0%	0%	0%	0%	0%	0%	0%	0%		0%
	LIC	FNCIIDE	: / CED1	TETCAT	TON F	XAMINA	TION F	VACE DV	TEC CU	NDT				
Licensure / Certification Name:		LINSUKE	. / CER	IFICAL	ION E	VALITIMA	TON	AJJ KA	LS CHA	-1/1				
Class Start Date:	10/13	01/14	04/14	07/14										1
2. Number of Graduates:	0	0	0	0						i			0	
3. # of Graduates Taking Exam:	0	0	0	0									0	
4. # of Graduates Passing Exam:	0	0	0	0		Ť							0	i
5. Percentage of Grads Passing Exam:	0	0	0	0	0	0	0	0	0	0	0	0	0	Avg.

1 of 2 10/11/2019, 6:33 PM



			GRAD	UATION	I AND E	MPLOY	MENT C	HART						
		Yo						ate tota	ls					
Cancel									₽.	Complete		Save		
Approved Program Title:	Magnetic	Resonance	e Imaging	(Long)										
Program Code:	170													
Credential:	Diploma						1						1	
Report Date:	7/2019		Program	Length in I	Months:		15							
Beginning Date:	6/2016		End Date	:			5/2017							
Is this chart for a satellite location? O Yes No)													
Is this chart for a program offered 100% via Distance	Education?	○Yes	No											
		1		REI	PORTIN	IG PERI	OD		1		1	7	1	
Class Start Date (eg 01/15):	07/16	10/16	01/17	04/17									Total	%
Number Started:	0	0	0	0									0	
Transfers to Another Program:	0	0	0	0									0	0%
Transfers from Another Program:	0	0	0	0									0	0%
Total Starts (+/- Transfers):	0	0	0	0	0	0	0	0	0	0	0	0	0	
Unavailable for Graduation:	0	0	0	0									О	0%
Students Available For Graduation:	0	0	0	0	0	0	0	0	0	0	0	0	0	0%
Withdrawn/Terminated Students:	0	0	0	0									0	0%
Graduates within 150% Program Length:	0	0	0	0	0	0	0	0	0	0	0	0	0	0%
GRADUATION RATE	0%	0%	0%	0%	0%	0%	0%	0%	0%	0%	0%	0%		0%
Graduates - Further Education:	0	0	0	0									0	0%
Graduates - Unavailable for Employment:	0	0	0	0									О	0%
Graduates - Available for Employment:	0	0	0	0	0	0	О	0	0	0	0	0	0	0%
Graduates - Employed in Field:	0	0	0	0									0	0%
EMPLOYMENT RATE	0%	0%	0%	0%	0%	0%	0%	0%	0%	0%	0%	0%		0%
Graduates - Unrelated Occupation:	0	0	0	0									0	0%
Graduates - Unemployed:	0	0	0	0									0	0%
Graduates - Unknown:	0	0	0	0									0	0%
Non-Graduated Students Who Obtained Training Related Employment		0	0	0									0	0%
Employment Rate with Non-Graduated Employed Students	0%	0%	0%	0%	0%	0%	0%	0%	0%	0%	0%	0%		0%
	LIC	ENCLID	. / CEPT	TTET CAT	TON EV	AMTNA	TION P	ASS RAT	TEC CUA	DT				
Licensure / Certification Name:	LIC	LNJUKI	. / CEK	ITTICAL	TON EX	ANTINA	I TON P	MJJ KA	ES CHA	iri I				
Class Start Date:	07/16	10/16	01/17	04/17										
Number of Graduates:	0	0	0	0		i	Ì			i i			0	T
3. # of Graduates Taking Exam:	0	0	0	0		İ	İ	İ					o	İ
4. # of Graduates Passing Exam:	0	0	0	0									0	
5. Percentage of Grads Passing Exam:	0	0	0	0	0	0	0	0	0	0	0	0	0	Avg.

1 of 2 10/11/2019, 6:36 PM



Annual Report: 2019 School Number: 072401 School Name: West Coast Ultrasound Report Status: West Coast Ultrasound Institute

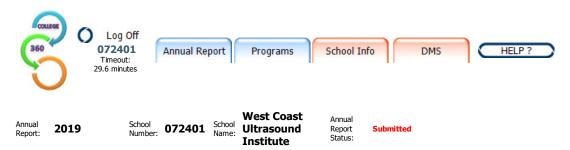
3700 E. Inland

Address1: Empire City: Ontario State: CA Zip: 91764

Blvd. Ste. 235

GRADUATION AND EMPLOYMENT CHART You must SAVE the G&E form to calculate totals Cancel ☑ Complete Save Approved Program Title: Diagnostic Vascular Sonography 164 Program Code: Credential: AAS Report Date: 7/2019 Program Length in Months: Beginning Date: 9/2015 End Date: 8/2016 Is this chart for a satellite location? ○ Yes ● No Is this chart for a program offered 100% via Distance Education? ○Yes ● No �� REPORTING PERIOD 09/15 | 01/16 | 04/16 | 07/16 Total % Class Start Date (eg 01/15): Number Started: 0 0 0 0 0 Transfers to Another Program: 0 0 0 0% 0 0% Transfers from Another Program: 0 0 0 0 0 0 0 0 Total Starts (+/- Transfers): 0 0 0 0 0 0 0 0 0 0 Unavailable for Graduation: 🤎 0 0 0% 0 0 0% Students Available For Graduation: 0 0 0 0 0 0 0 0 0 0 Withdrawn/Terminated Students: 0 0 0 0 0 0% 0 0 Graduates within 150% Program Length: 0 0 0 0 0 0 0 0 0 0 0% 0 **GRADUATION RATE 0%** 0% 0% 0% 0% 0% 0% 0 0 0 0 0 0% Graduates - Further Education: 0 0 0 0 0% 0 Graduates - Unavailable for Employment: 🤎 Graduates - Available for Employment: 0 0 0 0 0 0 0 0% 0 0 0 0 0 0% Graduates - Employed in Field: **EMPLOYMENT RATE 0%** 0% 0% 0% 0% 0% 0% 0% n% 0% 0% 0% 0 0 0 0 0 0% Graduates - Unrelated Occupation: 0 Graduates - Unemployed: 0 0 0 0 0% 0 0 0 0% 0 0 Graduates - Unknown: Non-Graduated Students Who Obtained 0 0 0 0 0 0% **Training Related Employment Employment Rate with** 0% 0% 0% 0% 0% 0% 0% 0% Non-Graduated Employed Students LICENSURE / CERTIFICATION EXAMINATION PASS RATES CHART Licensure / Certification Name: 1. Class Start Date: 09/15 01/16 04/16 07/16 2. Number of Graduates: lo lo lo 0 0 o 3. # of Graduates Taking Exam: 0 0 0 0 0 4. # of Graduates Passing Exam: 0 0 0 0 0 0 5. Percentage of Grads Passing Exam: 0 0 O 0 0 0 0 0 Avg.

1 of 2 10/11/2019, 6:34 PM



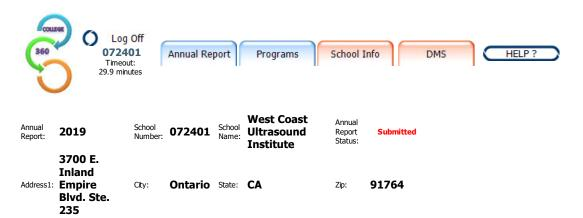
3700 E. Inland

Address1: Empire
Blvd. Ste.
235

Ontario State: CA 91764 City: Zip:

			GRAD	UATION	AND E	MPLOY	MENT (CHART						
		Yo	ou must	SAVE t	he G&E	form to	calcul	ate tota	ls					
Cancel									E	☑ Complete		Save		
Approved Program Title:	RN to BSI	N												
Program Code:	1799													
Credential:	BSN													
Report Date:	7/2019		Program	Length in N	Aonthe:		21							
			Fiogrami	Lengthin	TOTICIS.		1							
Beginning Date:	9/2015		End Date	:			8/2016							
Is this chart for a satellite location? ○ Yes . ® No														
			2											
Is this chart for a program offered 100% via Distance B	Education?	○ Yes	No											
				REF	ORIIN	IG PERI	OD				7			
Class Start Date (eg 01/15):	09/15	01/16	04/16	07/16									Total	%
Number Started:	0	0	0	0						ĺ	ĺ		o	
Transfers to Another Program:	0	0	0	0				1					0	0%
						1		-		-			-	_
Transfers from Another Program:	0	0	0	0									0	0%
Total Starts (+/- Transfers):	0	0	0	0	0	0	0	0	0	0	0	0	0	
Unavailable for Graduation:	0	0	0	0									o	0%
Students Available For Graduation:	0	0	0	0	0	0	0	0	0	0	0	0	0	0%
Withdrawn/Terminated Students:	0	0	0	0			İ	İ					0	0%
Graduates within 150% Program Length:	0	0	0	0	0	0	0	0	0	0	0	0	0	0%
GRADUATION RATE	_	0%	0%	0%	0%	0%	0%	0%	0%	0%	0%	0%		0%
GRADOATION RATE	U 7/6	U 7/0	U 7/6	U 7/0	U 7/0	U 70	0 70	0 %	0%	0 %	U%	U 70	-	D 70
Graduates - Further Education:	0	0	0	0									0	0%
Graduates - Unavailable for Employment:	0	0	0	0									0	0%
Graduates - Orlavaliable for Employment:	0	0	0	0	0	0	0	0	0	0	0	0	0	0%
									-	-	0			
Graduates - Employed in Field:	0	0	0	0				_					0	0%
EMPLOYMENT RATE	0%	0%	0%	0%	0%	0%	0%	0%	0%	0%	0%	0%		0%
Graduates - Unrelated Occupation:	0	0	0	0									O	0%
Graduates - Unemployed:	0	0	0	0				i					0	0%
Graduates - Unknown:	0	0	0	0									o	0%
Non-Graduated Students Who Obtained Training Related Employment		0	0	0									0	0%
		0%	0%	0%	0%	0%	0%	0%	0%	0%	0%	0%		0%
						,								
	LIC	ENSURE	: / CERT	ITFICAT	TON E)	KAMINA	I TON P	ASS RA	IES CH	ART				
Licensure / Certification Name:	00/15	01/15	04/15	07/15		1	1		1		1		7	
1. Class Start Date:	09/15	01/16		07/16		-	-	_		-	1	1	1	
2. Number of Graduates:	0	0	i——	0		-	-	_		-	1		0	-
3. # of Graduates Taking Exam:	0	0	0	0									0	
4. # of Graduates Passing Exam:	0	0	0	0									0	
5. Percentage of Grads Passing Exam:	0	0	0	0	0	0	0	0	0	0	0	0	0	Avg.

10/11/2019, 6:39 PM 1 of 2



			CDADI	LIATION	AND	EMPLOY	MENT (THART						
		Yo				form to			ls					
			ou must	JAVE C	ic dai	- 101111 (carcar	ate tota					_	
Cancel										2 Complete		Save		
Approved Program Title:	Cardiovas	cular Tech	nician											
Program Code:	102								ļ					
Credential:	Diploma					<u> </u>	1						1	
Report Date:	7/2019		Program I	Length in I	1onths:	9	9							
Beginning Date:	3/2017		End Date	:			2/2018							
Is this chart for a satellite location? ○ Yes ⑥ No ��														
Is this chart for a program offered 100% via Distance E	Education?	○Yes	No											
					ORTI	NG PERI	OD							
Class Start Date (eg 01/15):	04/17	07/17	10/17	01/18									Total	%
Number Started:	0	0	0	0				1					0	1
Transfers to Another Program:	0	0	0	0									0	0%
Transfers from Another Program:	0	0	0	0				1					0	0%
Total Starts (+/- Transfers):	0	0	0	0	0	0	0	0	0	0	0	0	0	
Unavailable for Graduation:	0	0	0	0									0	0%
Students Available For Graduation:	0	0	0	0	0	0	0	0	0	0	0	0	0	0%
Withdrawn/Terminated Students:	0	0	0	0								1	0	0%
Graduates within 150% Program Length:	0	0	0	0	0	0	0	0	0	0	0	0	0	0%
GRADUATION RATE	_	0%	0%	0%	0%	0%	0%	0%	0%	0%	0%	0%		0%
							10 //			1000		1070		
Graduates - Further Education:	0	0	0	0			<u> </u>	<u> </u>					0	0%
Graduates - Unavailable for Employment: 🥨	0	0	0	0									o	0%
Graduates - Available for Employment:	0	0	0	0	0	0	0	0	0	0	0	0	0	0%
Graduates - Employed in Field:	0	0	0	0									О	0%
EMPLOYMENT RATE	0%	0%	0%	0%	0%	0%	0%	0%	0%	0%	0%	0%		0%
Graduates - Unrelated Occupation:	0	0	0	0									0	0%
Graduates - Unemployed:	0	0	0	0				i					0	0%
Graduates - Unknown:	0	0	0	0					1				0	0%
Non-Graduated Students Who Obtained Training Related Employment	0	0	0	0									0	0%
Employment Rate with Non-Graduated Employed Students	0%	0%	0%	0%	0%	0%	0%	0%	0%	0%	0%	0%		0%
	LIC	ENSURE	/ CERT	TIFICAT	ION E	KAMINA	TION P	ASS RA	TES CH	RT				
Licensure / Certification Name:		I	1	I	1		1		1		1		1	
1. Class Start Date:	04/17	07/17		01/18			<u> </u>	-						_
2. Number of Graduates:			-				-	1					0	-
3. # of Graduates Taking Exam:	0	0	0	0		-	1	1	1	<u> </u>			0	-
4. # of Graduates Passing Exam:	0	0	0	0									0	
5. Percentage of Grads Passing Exam:	0	0	0	0	0	0	0	0	0	0	0	0	0	Avg.

1 of 2 10/11/2019, 6:25 PM



Phoenix Campus



4250 E. Camelback Rd., Bldg. K, Ste. 190

City: Phoenix State: AZ Zip: 85018

			CDAD	HATTON	I AND E	MDI OV	MENT C	LADT						
J.		Υ.						ate tota	ıls					
			ou musi	SAVE	iie dal	10111111	o caicui	ate tota			1			
Cancel									5	∠ Complete	:	Sa	ve	
Approved Program Title:	Cardiovas	cular Sono	ography											
	199													
Credential:	AAS		<u> </u>										71	
Report Date:	7/2019		Program	Length in I	Months:		24							
Beginning Date:	4/2015		End Date	:			3/2016							
Is this chart for a satellite location? ○ Yes No No														
Is this chart for a program offered 100% via Distance Ed	ducation?	○ Yes	No)										
				REI	PORTIN	IG PERI	OD							
Class Start Date (eg 01/15):	01/16												Total	%
Number Started:	8		Ì							ĺ			8	
Transfers to Another Program:	5												5	63%
Transfers from Another Program:	2												2	25%
	5	0	0	0	0	0	0	0	0	0	0	0	5	
Unavailable for Graduation:	0												0	0%
	5	0	0	0	0	0	0	0	0	0	0	0	5	100%
	3												3	60%
Graduates within 150% Program Length:	2	0	0	0	0	0	0	0	0	0	0	0	2	40%
GRADUATION RATE	- 40%	0%	0%	0%	0%	0%	0%	0%	0%	0%	0%	0%		40%
Graduates - Further Education:	0												0	0%
	0		1			1	1	1		1			0	0%
Graduates - Oriavallable for Employment.		0	0	0		0	0	0	0	0	0	0	2	1
		lu I	0	l l	0	0	0	0	0	lo I	0	U	1	100%
	2					<u> </u>		_	1				2	100%
EMPLOYMENT RATE	100%	0%	0%	0%	0%	0%	0%	0%	0%	0%	0%	0%		100%
Graduates - Unrelated Occupation:	0												0	0%
Graduates - Unemployed:	0		ļ		ļ								0	0%
Graduates - Unknown:	0												0	0%
Non-Graduated Students Who Obtained Training Related Employment	0												0	0%
Employment Rate with Non-Graduated Employed Students	100%	0%	0%	0%	0%	0%	0%	0%	0%	0%	0%	0%		100%
		- NC: - E	- / CES		TOP: 5	/ A B4TB/ -	TTO: -	ACC 2.	TEC CIT	. DT				
Continue /	LIC	ENSUKI	c / CER	ITFICAL	TON EX	AMINA	TION P	ASS RA	1 E3 CH/	AK I				
	01/16		1	1	1	1							1	1
Licensure / Certification Name: 1. Class Start Date:			1	1	1	1		1		1			2	
1. Class Start Date:	2											- 1		
Class Start Date: Number of Graduates:			1										0	
Class Start Date: Number of Graduates: # of Graduates Taking Exam:	0												0	
1. Class Start Date: 2. Number of Graduates: 3. # of Graduates Taking Exam: 4. # of Graduates Passing Exam:	0	0	0	0	0	0	0	0	0	0	0	0	-	Avg.

Submitted

1 of 1 10/8/2019, 6:26 PM



4250 E. Camelback Rd., Bldg. K, Ste. 190

City: Phoenix State: AZ Zip: 85018

			GRAD	HATTON	I AND F	MPI OV	MENT C	'HART						
		Y						ate tota	ls					
													0566	_
Cancel									_	2 Complete		Sa	ve	<u> </u>
Approved Program Title:	Diagnostic	Medical 9	Sonography	/										
Program Code:	164													
Credential:	AAS		1											
Report Date:	7/2019		Program	Length in	Months:	2)	24							
Beginning Date:	4/2015		End Date	:			3/2016							
Is this chart for a satellite location? ○ Yes														
Is this chart for a program offered 100% via Distance E	Education?	○ Yes	■ No ■		DODTIN	IG PERI	OD							
	01/16		1	KEI	OKIIN	JERI	1	1	1	1	1		L	1.,
Class Start Date (eg 01/15):	01/16					<u> </u>		_					Total	%
Number Started:	25												25	
Transfers to Another Program:	4												4	16%
Transfers from Another Program:	4												4	16%
Total Starts (+/- Transfers):	25	0	0	0	0	0	0	0	0	0	0	0	25	
Unavailable for Graduation:	0												0	0%
Students Available For Graduation:	25	0	0	0	0	0	0	0	0	0	0	0	25	100%
Withdrawn/Terminated Students:	10												10	40%
Graduates within 150% Program Length:	15	0	0	0	0	0	0	0	0	0	0	0	15	60%
GRADUATION RATE	60%	0%	0%	0%	0%	0%	0%	0%	0%	0%	0%	0%		60%
Graduates - Further Education:	0												0	0%
	1											Ì	1	7%
Graduates - Unavailable for Employment: Graduates - Available for Employment:	14	0	0	0	0	0	0	0	0	0	0	0	14	93%
Graduates - Employed in Field:	10												10	71%
						 	0	<u> </u>					10	-
EMPLOYMENT RATE		0%	0%	0%	0%	0%	0%	0%	0%	0%	0%	0%	1.	71%
Graduates - Unrelated Occupation:	0		<u> </u>			<u> </u>							0	0%
Graduates - Unemployed:	4		<u> </u>		<u> </u>	<u> </u>		<u> </u>					4	29%
Graduates - Unknown:	0												0	0%
Non-Graduated Students Who Obtained Training Related Employment													0	0%
Employment Rate with Non-Graduated Employed Students	71%	0%	0%	0%	0%	0%	0%	0%	0%	0%	0%	0%		71%
	LIC	ENSURI	E / CER	TIFICAT	ION E	AMINA	TION P	ASS RA	TES CHA	\RT				
Licensure / Certification Name:														
1. Class Start Date:	01/16													
2. Number of Graduates:	15												15	
3. # of Graduates Taking Exam:	0												0	
4. # of Graduates Passing Exam:	0												0	
5. Percentage of Grads Passing Exam:	0	0	0	0	0	0	0	0	0	0	0	0	0	Avg.

1 of 1 10/8/2019, 6:28 PM



4250 E. Camelback Rd., Bldg. K, Ste. 190

City: Phoenix State: AZ Zip: 85018

			GRAD	UATION	I AND E	MPLOY	MENT (CHART						
		Yo	ou must	SAVE t	he G&E	form t	o calcul	ate tota	ıls					
Cancel									[☑ Complete		9	Save	
Approved Program Title:		Resonance	e Imaging											
Program Code:	172								-					
Credential:	AAS				- 4	20					<u> </u>			
Report Date:	7/2019		Program I	Length in I	Months:	9	21							
Beginning Date:	9/2015		End Date	:			8/2016							
Is this chart for a satellite location? ○ Yes														
Is this chart for a program offered 100% via Distance E	ducation?	○ Yes	No		PORTIN	IG PERI	IOD							
Class Start Date (eg 01/15):	01/16	04/16	07/16										Total	%
Number Started:	8	0	4										12	
Transfers to Another Program:	0	0	0			ĺ							0	0%
Transfers from Another Program:	0	0	0		İ	ĺ		ĺ					0	0%
Total Starts (+/- Transfers):	8	0	4	0	0	0	0	0	0	0	0	0	12	
Unavailable for Graduation:	0	0	0										o	0%
Students Available For Graduation:	8	0	4	0	0	0	0	0	0	0	0	0	12	100%
Withdrawn/Terminated Students:	2	0	0										2	17%
Graduates within 150% Program Length:	6	0	4	0	0	0	0	0	0	0	0	0	10	83%
GRADUATION RATE	75%	0%	100%	0%	0%	0%	0%	0%	0%	0%	0%	0%		83%
Graduates - Further Education:	0	0	0										0	0%
Graduates - Unavailable for Employment: 🤎	0	0	0										О	0%
Graduates - Orlavalable for Employment:	6	0		0	0	0	0	0	0	0	0	0	10	100%
Graduates - Employed in Field:	5	0	3		İ			Ï		1			8	80%
EMPLOYMENT RATE		0%	75%	0%	0%	0%	0%	0%	0%	0%	0%	0%		80%
Graduates - Unrelated Occupation:	0	0	0	U %	0%	0%	0%	0%	0%	0%	U %	0%	0	0%
Graduates - Unemployed:	1	0	1										2	20%
Graduates - Unknown:	0	0	0		1			1					0	0%
Non-Graduated Students Who Obtained Training Related Employment	0	0	0										0	0%
Franciscons Data with		0%	75%	0%	0%	0%	0%	0%	0%	0%	0%	0%		80%
		- NCI IF-			TOP: 5	/A 1/4 Th	TTON	ACC D	TEC CI:		IL			
Licensure / Certification Name:	LIC	ENSURE	/ CER1	TETCAL	TON E)	AMINA	ATTON P	ASS RA	IES CH	AKI				
	01/16	04/16	07/16		1	1		1	1	1				1
2. Number of Graduates:	6	0	4			1				1			10	1
3. # of Graduates Taking Exam:	0	0	0		Ì	ĺ		i					0	Ì
4. # of Graduates Passing Exam:	0	0	0										0	
		1	II.	1	11	-11	_1	_1						
5. Percentage of Grads Passing Exam:	0	0	0	0	0	0	0	0	0	0	0	0	0	Avg.

1 of 1 10/8/2019, 6:34 PM



Institute Status:

Address1: Camelback Rd., Bldg. K, Ste. 190

 $\hbox{\it City:} \qquad \hbox{\it Phoenix} \quad \hbox{\it State:} \quad \hbox{\it AZ} \qquad \qquad \hbox{\it Zip:} \qquad \hbox{\it 85018}$

			GRAD	OITAU	N AND E	MPLOY	MENT C	HART						
		Y	ou mus	t SAVE t	he G&E	form to	calcul	ate tota	ls		-			
Cancel									5	☑ Complete		Save		
Approved Program Title:		c Cardiova	scular Son	ography										
Program Code:	164													
Credential:	BS						1		1					
Report Date:	7/2019		Program	Length in	Months:		36							
Beginning Date:	10/2013		End Date	e:			9/2014							
Is this chart for a satellite location? ○ Yes ● No ❷														
Is this chart for a program offered 100% via Distance E	ducation?	○Yes	No)										
				RE	PORTIN	IG PERI	OD							
Class Start Date (eg 01/15):													Total	%
Number Started:													0	1
										1			0	0%
Transfers to Another Program:										1				
Transfers from Another Program:					ļ								0	0%
Total Starts (+/- Transfers):	0	0	0	0	0	0	0	0	0	0	0	0	0	_
Unavailable for Graduation:													0	0%
Students Available For Graduation:	0	0	0	0	0	0	0	0	0	0	0	0	0	0%
Withdrawn/Terminated Students:													o	0%
Graduates within 150% Program Length:	0	0	0	0	0	0	0	0	0	0	0	0	0	0%
GRADUATION RATE	0%	0%	0%	0%	0%	0%	0%	0%	0%	0%	0%	0%		0%
													0	0%
Graduates - Further Education:			1				<u> </u>					_	0	0%
Graduates - Unavailable for Employment:													0	0%
Graduates - Available for Employment:	0	0	0	0	0	0	0	0	0	0	0	0	0	0%
Graduates - Employed in Field:													o	0%
EMPLOYMENT RATE	0%	0%	0%	0%	0%	0%	0%	0%	0%	0%	0%	0%		0%
Graduates - Unrelated Occupation:													0	0%
Graduates - Unemployed:		İ								İ			0	0%
Graduates - Unknown:					Ì					1			0	0%
Non-Graduated Students Who Obtained Training Related Employment													0	0%
Employment Rate with	0%	0%	0%	0%	0%	0%	0%	0%	0%	0%	0%	0%	İ	0%
Non-Graduated Employed Students	<u> </u>	<u> </u>	<u> </u>											
	LIC	ENSUR	E / CER	TIFICAT	TION EX	AMINA	TION P	ASS RA	TES CH	ART				
Licensure / Certification Name:			,											
1. Class Start Date:														
2. Number of Graduates:													0	
3. # of Graduates Taking Exam:													0	
4. # of Graduates Passing Exam:													0	
5. Percentage of Grads Passing Exam:	0	О	0	0	0	0	0	0	0	0	0	0	0	Avg.
Licensure / Certification Examination Agency Rate:													0	o

Submitted



4250 E.
Camelback
Rd., Bldg. K,
Ste. 190

City: Phoenix State: AZ Zip: 85018

			CDAD	HATTON	1 4 10 10 10	MPLOY	MENT	`НАРТ						
		V						ate tota	le					
			ou illus	SAVE	ne dal	101111 10	Calcul	ate tota			1	Cauca		
Cancel										Complete Complete		Save		
Approved Program Title:		ic Medical S	Sonograph	У					1					
Program Code: Credential:	164 BS										1			
	7/2019				6		26						1	
Report Date:	//2019		Program	Length in I	Months:	9	36							
Beginning Date:	10/2013		End Date	::			9/2014							
Is this chart for a satellite location? ○ Yes ● No ❷)													
Is this chart for a program offered 100% via Distance I	Education?	Yes	No)										
				REI	PORTIN	IG PERI	OD							
Class Start Date (eg 01/15):													Total	%
Number Started:													0	
Transfers to Another Program:													0	0%
Transfers from Another Program:													0	0%
Total Starts (+/- Transfers):	0	0	0	0	0	0	0	0	0	0	0	0	0	
Unavailable for Graduation:													0	0%
Students Available For Graduation:	0	0	0	0	0	0	0	0	0	0	0	0	0	0%
Withdrawn/Terminated Students:													0	0%
Graduates within 150% Program Length:	0	0	0	0	0	0	0	0	0	0	0	0	0	0%
GRADUATION RATE	0%	0%	0%	0%	0%	0%	0%	0%	0%	0%	0%	0%		0%
Graduates - Further Education:													0	0%
			Ì		Ì		Ì					Ì	0	0%
Graduates - Unavailable for Employment: Graduates - Available for Employment:	0	0	0	0	0	0	0	0	0	0	0	0	0	0%
Graduates - Employed in Field:													0	0%
EMPLOYMENT RATE	0%	0%	0%	0%	0%	0%	0%	0%	0%	0%	0%	0%	-	0%
Graduates - Unrelated Occupation:								1		1			0	0%
Graduates - Unemployed:							Ì						0	0%
Graduates - Unknown:					1			1					0	0%
Non-Graduated Students Who Obtained Training Related Employment	1												0	0%
	0%	0%	0%	0%	0%	0%	0%	0%	0%	0%	0%	0%		0%
			-17-	1					`	17	1	1	*	
	LIC	ENSURI	E / CER	TIFICAT	ION EX	(AMINA	TION P	ASS RAT	TES CH	ART				
Licensure / Certification Name:		1	1	1	1		1		1		1	1	1	
Class Start Date: Number of Graduates:								1					0	╁
3. # of Graduates Taking Exam:								1					0	1
			1		1		1	1						╁─
4. # of Graduates Passing Exam:													0	A
5. Percentage of Grads Passing Exam:	0	0	0	0	0	0	0	0	0	0	0	0	0	Avg.
Licensure / Certification Examination Agency Rate:			<u> </u>					1					0	0

1 of 1 10/11/2019, 5:32 PM



Annual Report: 2019

School Number: 072243 School Name: Ultrasound Institute

Annual Report Status:

Submitted

4250 E. Address1: Camelback Rd., Bldg. K, Ste. 190

City: Phoenix State: AZ

85018 Zip:

			GRAD	UATION	I AND E	MPLOY	MENT C	HART						
		Y					calcula		ls					
Cancel									<u> </u>	Complete		Save		
Approved Program Title:	Pediatric (Cardiac Ult	rasound &	Congenita	I Heart Dis	sease (PEI) Echo)							
Program Code:	170													
Credential:	Diploma		<u> </u>										-1	
Report Date:	7/2019		Program	Length in I	Months:		9							
Beginning Date:	3/2017		End Date	:			2/2018							
Is this chart for a satellite location? O Yes No														
Is this chart for a program offered 100% via Distance E	Education?	○ Yes	No		PORTIN	IC DEDI	OD							
			1			T EKZ			1	1	1	1	1	1
Class Start Date (eg 01/15):													Total	%
Number Started:			<u></u>					<u> </u>					0	
Transfers to Another Program:													0	0%
Transfers from Another Program:													0	0%
Total Starts (+/- Transfers):	0	0	0	0	0	0	0	0	0	0	0	0	0	
Unavailable for Graduation:													0	0%
Students Available For Graduation:	0	0	0	0	0	0	0	0	0	0	0	0	0	0%
Withdrawn/Terminated Students:													0	0%
Graduates within 150% Program Length:	0	0	0	0	0	0	0	0	0	0	0	0	0	0%
GRADUATION RATE	0%	0%	0%	0%	0%	0%	0%	0%	0%	0%	0%	0%		0%
Graduates - Further Education:													0	0%
Graduates - Unavailable for Employment:								İ				ĺ	0	0%
Graduates - Orlavaliable for Employment:	0	0	0	0	0	0	0	0	0	0	0	0	0	0%
Graduates - Employed in Field:			i					1		1			0	0%
EMPLOYMENT RATE	n ₀ ,	0%	0%	0%	0%	0%	0%	0%	0%	0%	0%	0%		0%
Graduates - Unrelated Occupation:	0 %	0%	0 %	0%	0%	0 70	10 %	0 %	0 %	0 70	0 70	0 %	0	0%
Graduates - Unemployed:			 		1	1		1					0	0%
Graduates - Unknown:			1		1			1		1			0	0%
Non-Graduated Students Who Obtained						1							0	0%
Training Related Employment					ļ								0	0%
Employment Rate with Non-Graduated Employed Students	0%	0%	0%	0%	0%	0%	0%	0%	0%	0%	0%	0%		0%
	LIC	ENSURI	E / CER	TIFICAT	ION EX	AMINA	TION P	ASS RAT	TES CHA	.RT				
Licensure / Certification Name:														
1. Class Start Date:														
2. Number of Graduates:													0	
3. # of Graduates Taking Exam:													0	
4. # of Graduates Passing Exam:													0	
5. Percentage of Grads Passing Exam:	0	0	0	0	0	0	0	0	0	0	0	0	0	Avg.
Licensure / Certification Examination Agency Rate:													0	o

1 of 1 10/11/2019, 5:35 PM



Annual Report: 2019 School Number: 072243 School Name: Ultrasound Institute

Iltrasound Report Submitted
nstitute Status:

Annual

4250 E.
Camelback
Rd., Bldg. K,
Ste. 190

City: Phoenix State: AZ Zip: 85018

			GRAD	UATION	I AND E	MPLOY	MENT C	HART						
		Y	ou must	SAVE t	he G&E	form to	calcula	ate total	s					
Cancel									✓	Complete		Save		
Approved Program Title:	Magnetic	Resonanc	e Imaging	(Short)										
Program Code:	199		<u> </u>											
Credential:	Diploma						1 -						1	
Report Date:	7/2019		Program	Length in I	Months:	9	9							
Beginning Date:	3/2017		End Date	2:			2/2018							
Is this chart for a satellite location? ○ Yes ● No 🥝														
Is this chart for a program offered 100% via Distance B	Education?	OYes	No											
		1	1	REI	PORTIN	G PERI	OD	1	1	1			1	1
Class Start Date (eg 01/15):													Total	%
Number Started:													0	
Transfers to Another Program:													0	0%
Transfers from Another Program:													0	0%
Total Starts (+/- Transfers):	0	0	0	0	0	0	0	0	0	0	0	0	0	
Unavailable for Graduation:													0	0%
Students Available For Graduation:	0	0	0	0	0	0	0	0	0	0	0	0	0	0%
Withdrawn/Terminated Students:													0	0%
Graduates within 150% Program Length:	0	0	0	0	0	0	0	0	0	0	0	0	0	0%
GRADUATION RATE	0%	0%	0%	0%	0%	0%	0%	0%	0%	0%	0%	0%		0%
Graduates - Further Education:													О	0%
Graduates - Unavailable for Employment:		Ì	ĺ		Ì		İ						o	0%
Graduates - Available for Employment:	0	0	0	0	0	0	0	0	0	0	0	0	0	0%
Graduates - Employed in Field:		İ	İ		İ								o	0%
EMPLOYMENT RATE	0%	0%	0%	0%	0%	0%	0%	0%	0%	0%	0%	0%		0%
Graduates - Unrelated Occupation:													o	0%
Graduates - Unemployed:													0	0%
Graduates - Unknown:													О	0%
Non-Graduated Students Who Obtained Training Related Employment													0	0%
Employment Rate with Non-Graduated Employed Students	0%	0%	0%	0%	0%	0%	0%	0%	0%	0%	0%	0%		0%
		- FNC: IF:	- / 655	TTETA:-	TON EX	A 1471-	TTON: 5	100 54-						
Licensure / Certification Name:	LIC	ENSURI	e / CER	ITFICAL	TON EX	AMINA	I ION P	ASS RAT	ES CHA	KI				
Class Start Date:			1	1			1				ì	Ì	1	1
2. Number of Graduates:													0	1
3. # of Graduates Taking Exam:		Ì	Ì		Ì		Ì			Ì			0	
4. # of Graduates Passing Exam:													0	
5. Percentage of Grads Passing Exam:	0	0	0	0	0	0	0	0	0	0	0	0	0	Avg.
Licensure / Certification Examination Agency Rate:		i —	i	i	i i	i	i	i –	i	i			0	0

1 of 1 10/11/2019, 5:34 PM



4250 E. Camelback Rd., Bldg. K, Ste. 190

City: Phoenix State: AZ Zip: 85018

			GRAD	OITAU	AND E	MPLOY	MENT C	CHART						
		Y	ou mus	t SAVE t	he G&E	form t	o calcul	ate tota	ls					
Cancel									5	∠ Complete		Sav	'e	
Approved Program Title:	Magnetic	Resonanc	e Imaging	(Long)										
Program Code:	170		<u> </u>											
Credential:	Diploma		1											
Report Date:	7/2019		Program	Length in	Months:	9)	15							
Beginning Date:	6/2016		End Date	e:			5/2017							
Is this chart for a satellite location? ○ Yes														
Is this chart for a program offered 100% via Distance &	Education?	○ Yes	● No 🤨		PORTIN	IG PFR	M							
Class Start Data (og 01/15)			1	1	1	T	1	1					Total	%
Class Start Date (eg 01/15):			1			1								
Number Started:				-	<u> </u>	1	_	_		_			0	ــــــــــــــــــــــــــــــــــــــ
Transfers to Another Program:							_						0	0%
Transfers from Another Program:													o	0%
Total Starts (+/- Transfers):	0	0	0	0	0	0	0	0	0	0	0	0	0	
Unavailable for Graduation:													0	0%
Students Available For Graduation:	0	0	0	0	0	0	0	0	0	0	0	0	0	0%
Withdrawn/Terminated Students:													0	0%
Graduates within 150% Program Length:	0	0	0	0	0	0	0	0	0	0	0	0	0	0%
GRADUATION RATE	0%	0%	0%	0%	0%	0%	0%	0%	0%	0%	0%	0%		0%
Graduates - Further Education:									İ				0	0%
			1										0	0%
Graduates - Unavailable for Employment: Graduates - Available for Employment:	0	0	0	0	0	0	0	0	0	0	0	0	0	0%
													0	0%
Graduates - Employed in Field:	<u> </u>							0		0		0	- 0	_
EMPLOYMENT RATE	U%	0%	0%	0%	0%	0%	0%	0%	0%	0%	0%	0%		0%
Graduates - Unrelated Occupation:			1	1		1	-	_	-	-			0	0%
Graduates - Unemployed:			<u> </u>					_		ļ			0	0%
Graduates - Unknown:													0	0%
Non-Graduated Students Who Obtained Training Related Employment													0	0%
Employment Rate with Non-Graduated Employed Students	0%	0%	0%	0%	0%	0%	0%	0%	0%	0%	0%	0%		0%
	LIC	ENSUR	E / CER	TIFICAT	TION EX	(AMINA	TION P	ASS RA	TES CHA	ART				
Licensure / Certification Name:														
1. Class Start Date:														
2. Number of Graduates:			1		1	1	-						0	-
3. # of Graduates Taking Exam:			<u> </u>			<u> </u>	_	_	1	1			0	
4. # of Graduates Passing Exam:							_						0	
5. Percentage of Grads Passing Exam:	0	0	0	0	0	0	0	0	0	0	0	0	0	Avg
Licensure / Certification Examination Agency Rate:	1												0	o

1 of 1 10/11/2019, 5:34 PM



School Number: 072243 School Name: West Coast Ultrasound Annual Annual Report: 2019 Submitted Report Status:

Institute 4250 E.

Address1: Camelback Rd., Bldg. K, Ste. 190

85018 City: Phoenix State: AZ Zip:

		GRAD	ΙΙΔΤΤΩΙ	N AND F	MDI UA	MENT (THART						
	Y							ls					
						-			✓ Complet	e	Save		
Diagnost	ic Vascular	Sonograpl	hy										
164													
AAS						7						7	
7/2019		Program	Length in	Months:	<u> </u>	24							
4/2015		End Date	e:			3/2016							
Education	? OYes	No											
		1	KE	PORTIN	IG PERI	OD				1	1	71	
									_			Total	%
												0	
												0	0%
												0	0%
0	0	0	0	0	0	0	0	0	0	0	0	0	
												0	0%
0	0	0	0	0	0	0	0	0	0	0	0	0	0%
												0	0%
0	0	0	0	0	0	0	0	0	0	0	0	0	0%
0%	0%	0%	0%	0%	0%	0%	0%	0%	0%	0%	0%		0%
												0	0%
												0	0%
0	0	0	0	0	0	0	0	0	0	0	0	0	0%
		ĺ		Ì	Ì		ĺ		Ì			0	0%
0%	0%	0%	0%	0%	0%	0%	0%	0%	0%	0%	0%		0%
												0	0%
												0	0%
												0	0%
1												0	0%
0%	0%	0%	0%	0%	0%	0%	0%	0%	0%	0%	0%		0%
	TNC	- / 655	TTFT0:-		/ A B4 T B: -	TTO:	100 20	TEC 61:	4 D.T.				
		E / CER	ITLICA	TON EX	AMINA	I TON P	ASS KA	I ES CH	AKI				
LIC	LINSON												
LIC	LINSON	1	1	1	1			1					7
LIC	LINSOR											0	
LIC												0	
LIC												_	
LIC		0	0	0	0	0	0	0	0	0	0	0	Avg.
	164 AAS 7/2019 4/2015	Diagnostic Vascular 164	Diagnostic Vascular Sonograp 164	Diagnostic Vascular Sonography	Diagnostic Vascular Sonography 164	Diagnostic Vascular Sonography	Diagnostic Vascular Sonography 164	Diagnostic Vascular Sonography 164	Diagnostic Vascular Sonography	Vou must SAVE the G&E form to calculate totals	You must SAVE the G&E form to calculate totals	You must SAVE the G&E form to calculate totals	Save Save

1 of 1 10/11/2019, 5:33 PM



4250 E.
Camelback
Rd., Bldg. K,
Ste. 190

Cty: Phoen

City: Phoenix State: AZ Zip: 85018

			GRAD	OITAU	N AND E	MPLOY	MENT C	CHART						
		Y	ou mus	t SAVE t	he G&E	form t	o calcul	ate tota	ls					
Cancel									5	☑ Complete		Sav	/e	
Approved Program Title:	RN to BS	N												
Program Code:	1799													
Credential:	BSN				-	20								
Report Date:	7/2019		Program	Length in	Months:	9	18							
Beginning Date:	1/2016		End Date	e: 			12/2016	i						
Is this chart for a satellite location? O Yes No														
Is this chart for a program offered 100% via Distance B	Education?	○Yes	⊚ No 🥙		PORTIN	IG PFR1	OD							
Chan Chart Date (on 01/15).			1	1		1	1	1	1	1			Total	%
Class Start Date (eg 01/15):					-	1				<u> </u>			Total	70
Number Started:			<u> </u>				_						0	
Transfers to Another Program:													0	0%
Transfers from Another Program:													o	0%
Total Starts (+/- Transfers):	0	0	0	0	0	0	0	0	0	0	0	0	0	
Unavailable for Graduation:													0	0%
Students Available For Graduation:	0	0	0	0	0	0	0	0	0	0	0	0	0	0%
Withdrawn/Terminated Students:						1							0	0%
Graduates within 150% Program Length:	0	0	0	0	0	0	0	0	0	0	0	0	0	0%
GRADUATION RATE		0%	0%	0%	0%	0%	0%	0%	0%	0%	0%	0%		0%
	7.0	7.0	7.0	70	70	10 //	7.0	10 70	10 /0	10 /0	70	70		
Graduates - Further Education:							<u> </u>			<u> </u>			0	0%
Graduates - Unavailable for Employment:													o	0%
Graduates - Available for Employment:	0	0	0	0	0	0	0	0	0	0	0	0	0	0%
Graduates - Employed in Field:													o	0%
EMPLOYMENT RATE	0%	0%	0%	0%	0%	0%	0%	0%	0%	0%	0%	0%		0%
Graduates - Unrelated Occupation:													0	0%
Graduates - Unemployed:													О	0%
Graduates - Unknown:			ĺ		Ì	Ì	İ		Ì	ĺ			О	0%
Non-Graduated Students Who Obtained Training Related Employment													0	0%
Employment Rate with Non-Graduated Employed Students	0%	0%	0%	0%	0%	0%	0%	0%	0%	0%	0%	0%		0%
	LIC	ENSUR	E / CER	TIFICAT	TION EX	(AMINA	TION P	ASS RA	TES CHA	ART				
Licensure / Certification Name:														
1. Class Start Date:														
2. Number of Graduates:			<u> </u>			-		-	-				0	-
3. # of Graduates Taking Exam:			<u> </u>		<u> </u>					<u> </u>			0	
4. # of Graduates Passing Exam:													0	
5. Percentage of Grads Passing Exam:	0	0	0	0	0	0	0	0	0	0	0	0	0	Avg.
Licensure / Certification Examination Agency Rate:	1					1							0	o

1 of 1 10/11/2019, 5:36 PM



School Number: 072243 School Name: Ultrasound Institute Annual Report: 2019

Annual Report Status: Submitted

4250 E. Address1: Camelback Rd., Bldg. K, Ste. 190

Phoenix State: AZ City:

85018 Zip:

			GRAD	OITAU	N AND E	MPLOY	MENT C	CHART						
		Y	ou mus	t SAVE t	he G&E	form t	o calcul	ate tota	ls					
Cancel										☑ Complete		Sav	e e	
Approved Program Title:	Cardiovas	scular Tec	hnician											
Program Code:	102													
Credential:	Diploma				-	20	1 -							
Report Date:	7/2019		Program	Length in	Months:	9	9							
Beginning Date:	3/2017		End Date	e:			2/2018							
Is this chart for a satellite location? O Yes No														
Is this chart for a program offered 100% via Distance 6	Education?	O Yes	No		PORTIN	IC DEDI	IOD.							
		1	1		I	T TEX		1	1	1	1			
Class Start Date (eg 01/15):			<u> </u>		<u> </u>	1	-	_		<u> </u>			Total	%
Number Started:													0	_
Transfers to Another Program:													o	0%
Transfers from Another Program:													0	0%
Total Starts (+/- Transfers):	0	0	0	0	0	0	0	0	0	0	0	0	0	1
Unavailable for Graduation:									İ				o	0%
Students Available For Graduation:	0	0	0	0	0	0	0	0	0	0	0	0	0	0%
Withdrawn/Terminated Students:								+					0	0%
Graduates within 150% Program Length:	0	0	0	0	0	0	0	0	0	0	0	0	0	0%
GRADUATION RATE		0%	0%	0%	0%	0%	0%	0%	0%	0%	0%	0%		0%
GRADUATION RATE	U%	U%	U%	U%	U%	U%	U%	U%	U%	U%	U %	U%		- 0%
Graduates - Further Education:													0	0%
Graduates - Unavailable for Employment:													o	0%
Graduates - Available for Employment:	0	0	0	0	0	0	0	0	0	0	0	0	0	0%
Graduates - Employed in Field:													0	0%
EMPLOYMENT RATE	0%	0%	0%	0%	0%	0%	0%	0%	0%	0%	0%	0%		0%
Graduates - Unrelated Occupation:										ĺ			0	0%
Graduates - Unemployed:													0	0%
Graduates - Unknown:													0	0%
Non-Graduated Students Who Obtained Training Related Employment													0	0%
Employment Rate with Non-Graduated Employed Students	0%	0%	0%	0%	0%	0%	0%	0%	0%	0%	0%	0%		0%
	LIC	ENSUR	E / CER	TIFICAT	TION EX	(AMINA	TION P	ASS RA	TES CHA	ART				
Licensure / Certification Name:														
1. Class Start Date:														
2. Number of Graduates:			1		1	1	-	-		1			0	-
3. # of Graduates Taking Exam:			<u> </u>		<u> </u>	<u> </u>	_						0	
4. # of Graduates Passing Exam:													0	
5. Percentage of Grads Passing Exam:	0	0	0	0	0	0	0	0	0	0	0	0	0	Avg.
Licensure / Certification Examination Agency Rate:	1												0	o

1 of 1 10/11/2019, 5:28 PM